#### **ATTACHMENT 3**

# FINANCIAL REPORT OFFICE OF COMPTROLLER OPERATIONS

# DEPARTMENT OF ENVIRONMENTAL PROTECTION COAL AND CLAY MINE SUBSIDENCE INSURANCE FUND BALANCE SHEET FOR PERIODS ENDED JUNE 30

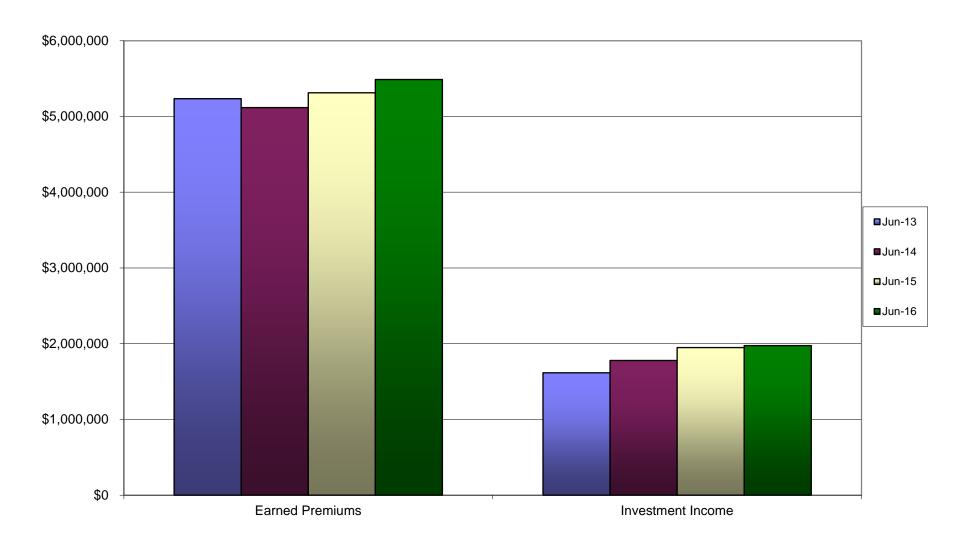
	FY 15 ENDING JUNE 2016	FY 14 ENDING JUNE 2015	FY 13 ENDING JUNE 2014	FY 12 ENDING JUNE 2013
ASSETS	00NE 2010	00112 2010	OONE ZOTA	0011L 2010
CASH IN TRANSIT	75,712.95	13,492.81	74,253.29	60,893.60
TEMPORARY INVESTMENTS	105,474,943.05	101,445,332.44	97,369,781.70	94,161,090.28
FURNITURE AND EQUIPMENT	71,475.55	124,290.84	157,527.90	156,109.90
LESS ALLOWANCE FOR DEPRECIATION	(40,116.76)	(68,073.88)	(73,771.83)	(42,549.84)
TOTAL ASSETS	\$105,582,014.79	\$ 101,515,042.21	\$ 97,527,791.06	\$ 94,335,543.94
TOTAL AGGETS	ψ 100,002,011.70	Ψ 101,010,012.21	Ψ 07,027,701.00	ψ ο 1,000,0 10.0 1
LIABILITIES				
VOUCHERS PAYABLE	\$ 146,170.32	\$ 51,554.39	\$ 192,997.95	\$ 84,416.45
UNEARNED PREMIUMS	2,480,689.72	2,453,896.59	2,384,224.51	2,258,476.71
TOTAL LIABILITIES	\$ 2,626,860.04	\$ 2,505,450.98	\$ 2,577,222.46	\$ 2,342,893.16
TO THE EIRBIETTEO	Ψ 2,020,000.04	Ψ 2,000,400.00	Ψ 2,011,222.40	Ψ 2,0π2,000.10
FUND EQUITY				
UNRESERVED FUND BALANCE	1,061,216.75	182,551.54	(556,758.21)	(145,471.09)
RESERVED ENCUMBRANCES	215,891.25	81,599.21	154,586.10	74,152.28
RESERVED FOR CATASTROPHIES	6,889,108.89	6,613,383.66	6,344,282.38	6,082,135.84
RESERVED OUTSTANDING CLAIMS	580,128.00	408,311.00	659,437.00	264,748.00
RESERVED NON-LAPSABLE BALANCES	621,435.97	353,889.42	390,368.84	2,444,367.49
RESERVED IN LIEU OF REINSURANCE	93,587,373.90	91,369,856.40	87,958,652.49	83,272,718.26
TOTAL FUND EQUITY	\$ 102,955,154.75	\$ 99,009,591.23	\$ 94,950,568.60	\$ 91,992,650.78
TOTAL LIABILITIES AND FUND EQUITY	\$ 105,582,014.79	\$ 101,515,042.21	\$ 97,527,791.06	\$ 94,335,543.94

### DEPARTMENT OF ENVIRONMENTAL PROTECTION COAL AND CLAY MINE SUBSIDENCE INSURANCE FUND STATEMENT OF CHANGES IN UNRESERVED FUND BALANCE FOR THE PERIODS ENDED JUNE 30

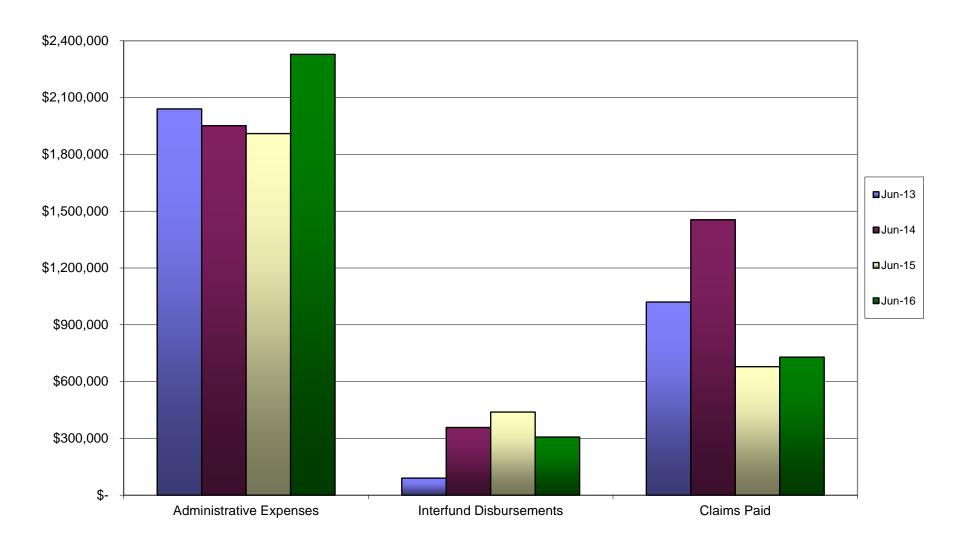
	FY 15 ENDING Jun-16	FY 14 ENDING Jun-15	FY 13 ENDING Jun-14	FY 12 ENDING Jun-13
UNRESERVED FUND BALANCE BEGINNING	\$182,551.54	(\$556,758.21)	(\$145,471.09)	\$696,610.39
ADD:				
RESERVE FOR OUTSTANDING CLAIMS - JULY 1	\$408,311.00	\$659,437.00	\$264,748.00	\$302,917.00
RESERVE IN LIEU OF REINSURANCE - JULY 1	91,369,856.40	87,958,652,49	83,272,718.26	80,823,104.52
PRIOR YEAR LAPSES	282,608.20	369,942.01	2,344,381.26	631,528.16
EARNED PREMIUMS	5,487,711.43	5,312,353.75	5,117,182.95	5,234,454.68
INVESTMENT INCOME	1,974,755.83	1,948,549.69	1,778,321.65	1,615,706.22
TOTAL FUNDS AVAILABLE	\$99,705,794.40	\$95,692,176.73	\$92,631,881.03	\$89,304,320.97
LESS:				
CLAIMS PAID	\$729,050.85	\$678,459.97	\$1,454,574.56	\$1,020,006.95
ADMINISTRATIVE EXPENSES	2,302,768.14	1,885,182.41	1,920,161.06	2,010,749.80
(1) INTERFUND DISBURSEMENTS	306,918.52	438,850.91	357,490.66	90,118.92
(2) DEPRECIATION EXPENSE	24,858.17	31,505.59	31,221.99	29,113.12
PREMIUM REFUNDS	427.63	(7,131.01)	-	-
CURRENT COMMITMENTS	215,891.25	81,599.21	154,586.10	74,152.28
RESERVED - CATASTROPHES	275,725.23	269,101.29	262,146.54	243,817.24
RESERVED NON-LAPSABLE BALANCES	621,435.97	353,889.42	390,368.84	2,444,367.49
RESERVE FOR OUTSTANDING CLAIMS - JUNE 30	580,128.00	408,311.00	659,437.00	264,748.00
RESERVE IN LIEU OF REINSURANCE	93,587,373.90	91,369,856.40	87,958,652.49	83,272,718.26
		·		
TOTAL EXPENSES/COMMITMENTS & RESERVE	\$98,644,577.65	\$95,509,625.19	\$93,188,639.24	\$89,449,792.06
UNRESERVED FUND BALANCE ENDING	\$1,061,216.75	\$182,551.54	(\$556,758.21)	(\$145,471.09)

<sup>(1)</sup>FY 2015-16 Interfund Disbursements include reimbursements to the Department's General Fund for computer services utilized and other activities associated with the program. (2)Depreciation method utilized is straight line for five years.

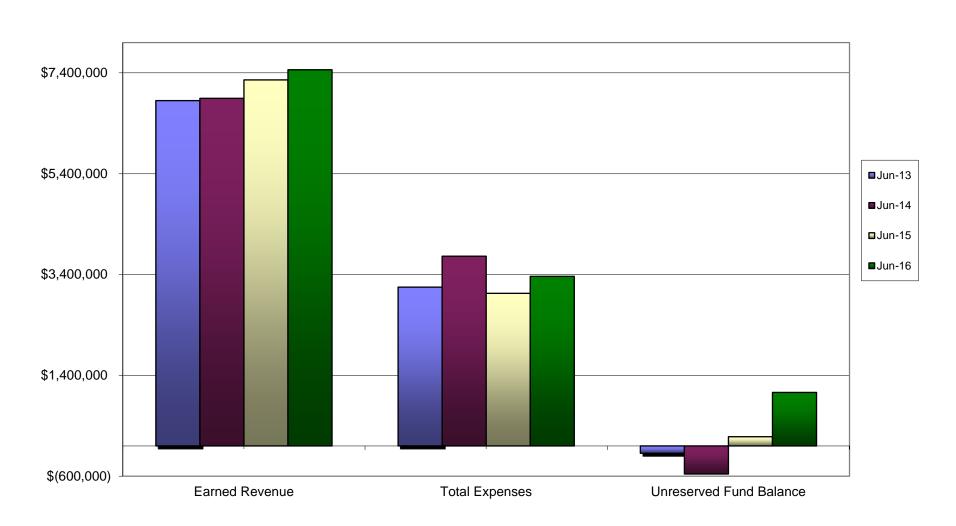
### DEPARTMENT OF ENVIRONMENTAL PROTECTION COAL AND CLAY MINE SUBSIDENCE INSURANCE FUND EARNED REVENUE COMPARISON BY YEAR



### DEPARTMENT OF ENVIRONMENTAL PROTECTION COAL AND CLAY MINE SUBSIDENCE INSURANCE FUND EXPENSE COMPARISON BY YEAR



# DEPARTMENT OF ENVIRONMENTAL PROTECTION COAL AND CLAY MINE SUBSIDENCE INSURANCE FUND EARNED REVENUE, TOTAL EXPENSES AND UNRESERVED FUND BALANCE COMPARISON BY YEAR



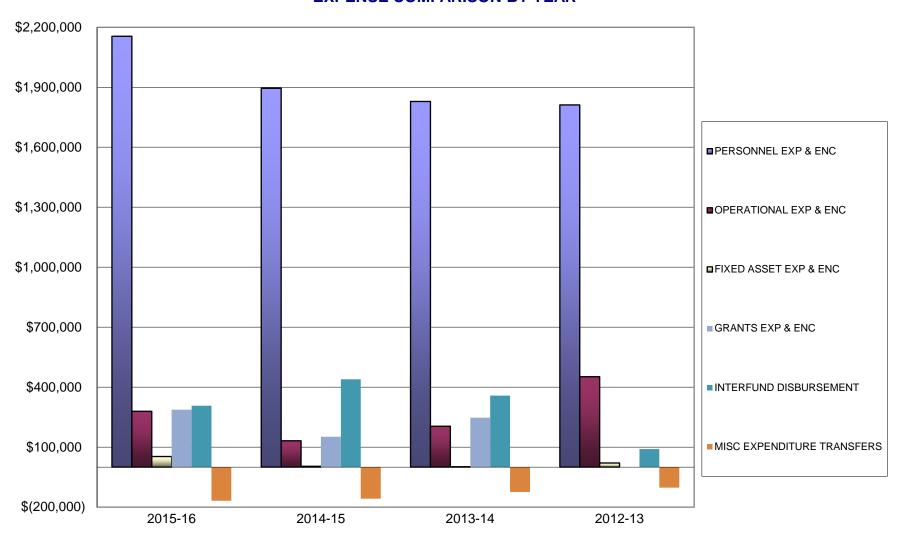
## DEPARTMENT OF ENVIRONMENTAL PROTECTION COAL AND CLAY MINE SUBSIDENCE INSURANCE FUND STATEMENT OF CASH FLOWS FOR FISCAL YEARS 12-13 THROUGH 15-16

CASH & INVESTMENTS - JULY 1	15 FY ENDING JUNE 2016 \$ 101,445,332.44	14 FY ENDING JUNE 2015 \$ 97,369,781.70	13 FY ENDING JUNE 2014 \$ 94,161,090.28	12 FY ENDING JUNE 2013 \$ 90,941,271.62
SOURCES OF CASH PREMIUMS COLLECTED INVESTMENT INCOME CHANGE IN CASH IN TRANSIT	\$ 5,514,504.56 1,974,755.83 (62,220.13)	\$ 5,382,025.82 1,948,549.69 60,760.48	\$ 5,242,930.75 1,778,321.65 (13,359.69)	\$ 4,876,344.71 1,615,706.22 12,984.81
TOTAL SOURCES OF CASH	\$ 7,427,040.26	\$ 7,391,335.99	\$ 7,007,892.71	\$ 6,505,035.74
USES OF CASH  EXPENSES PRIOR FY APPROPRIATIONS  EXPENSES CURRENT FY APPROPRIATIONS  CHANGE IN VOUCHER PAYABLE	\$ 152,880.43 3,339,165.14 (94,615.92)	\$ 175,012.93 2,999,328.76 141,443.56	\$ 174,138.51 3,733,644.28 (108,581.50)	\$ 101,550.71 3,150,480.23 33,186.14
TOTAL USES OF CASH	\$ 3,397,429.65	\$ 3,315,785.25	\$ 3,799,201.29	\$ 3,285,217.08
NET CHANGE IN CASH	\$ 4,029,610.61	\$ 4,075,550.74	\$ 3,208,691.42	\$ 3,219,818.66
CASH & INVESTMENTS - JUNE 30	\$ 105,474,943.05	\$101,445,332.44	\$ 97,369,781.70	\$ 94,161,090.28
CASH & INVESTMENTS PER TREASURY DEPARTMENT	\$ 105,474,943.05	\$101,445,332.44	\$ 97,369,781.70	\$ 94,161,090.28

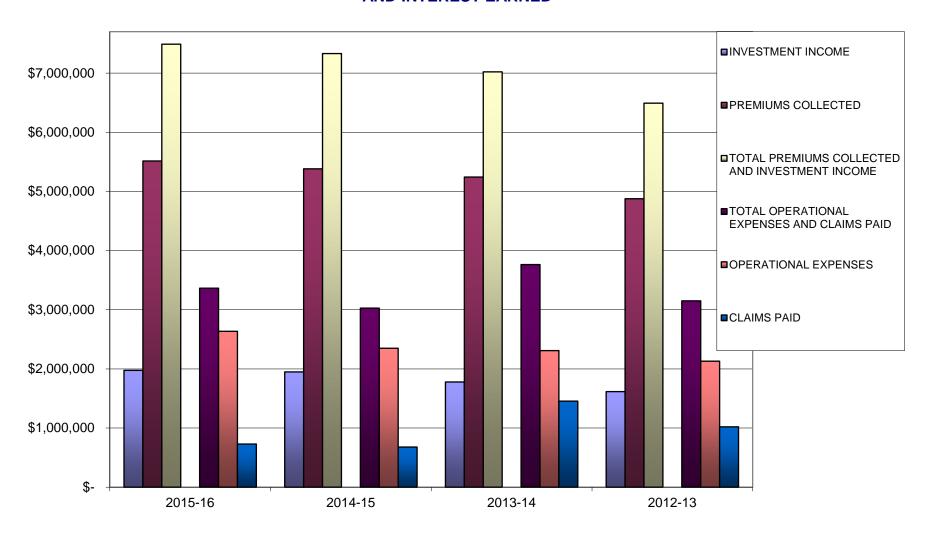
#### DEPARTMENT OF ENVIRONMENTAL PROTECTION COAL AND CLAY MINE SUBSIDENCE INSURANCE FUND ALLOCATION AND USE OF FUNDS

	FY	FY	FY	FY
FUNDS ALLOCATED	2015	2014	2013	2012
PERSONNEL	\$ 2,287,321.52	\$ 2,304,633.19	\$ 2,059,951.91	\$ 2,163,073.55
OPERATIONAL	633,100.00	578,000.00	934,000.00	925,881.08
FIXED ASSETS	65,000.00	32,000.00	11,000.00	78,000.00
GRANTS	449,900.00	475,000.00	475,000.00	475,000.00
INTERFUND DISBURSEMENTS	441,000.00	441,000.00	372,000.00	90,118.92
MISC EXPENDITURE TRANSFERS	(168,321.52)	(157,633.19)	(123,951.91)	(103,073.55)
TOTAL	\$ 3,708,000.00	\$ 3,673,000.00	\$ 3,728,000.00	\$ 3,629,000.00
FUNDS USED				
PERSONNEL EXP & ENC	2,154,881.86	1,894,767.11	1,828,815.02	1,811,429.02
OPERATIONAL EXP & ENC	279,060.82	131,602.51	204,235.52	452,103.27
FIXED ASSET EXP & ENC	52,907.84	3,966.48	1,418.00	20,482.16
GRANTS EXP & ENC	287,033.53	151,454.96	247,116.61	-
INTERFUND DISBURSEMENT	306,918.52	438,850.91	357,490.66	90,118.92
MISC EXPENDITURE TRANSFERS	(168,321.52)			(103,073.55)
TOTAL	\$ 2,912,481.05	\$ 2,463,008.78	\$ 2,515,123.90	\$ 2,271,059.82
FUNDS LAPSED				
PERSONNEL	132,439.66	409,866.08	231,136.89	351,644.53
OPERATIONAL	354,039.18	446,397.49	729,764.48	473,777.81
FIXED ASSET	12,092.16	28,033.52	9,582.00	57,517.84
GRANTS	162,866.47	323,545.04	227,883.39	475,000.00
INTERFUND DISBURSEMENTS	134,081.48	2,149.09	14,509.34	
TOTAL	\$ 795,518.95	\$ 1,209,991.22	\$ 1,212,876.10	\$ 1,357,940.18

### DEPARTMENT OF ENVIRONMENTAL PROTECTION COAL AND CLAY MINE SUBSIDENCE INSURANCE FUND EXPENSE COMPARISON BY YEAR



# DEPARTMENT OF ENVIRONMENTAL PROTECTION COAL AND CLAY MINE SUBSIDENCE INSURANCE FUND COMPARISON OF CLAIMS PAID & OPERATIONAL EXPENSE VS PREMIUMS COLLECTED AND INTEREST EARNED



#### DEPARTMENT OF ENVIRONMENTAL PROTECTION COAL AND CLAY MINE SUBSIDENCE INSURANCE FUND USE OF CASH PIE CHARTS

