ATTACHMENT 3

FINANCIAL REPORT OFFICE OF COMPTROLLER OPERATIONS

DEPARTMENT OF ENVIRONMENTAL PROTECTION COAL AND CLAY MINE SUBSIDENCE INSURANCE FUND BALANCE SHEET FOR PERIODS ENDED JUNE 30

	FY 12 ENDING JUNE 2013	FY 11 ENDING JUNE 2012	FY 10 ENDING JUNE 2011	FY 09 ENDING JUNE 2010
ASSETS				
CASH IN TRANSIT	60,893.60	73,878.41	49,467.48	17,708.99
CASH	-	-	-	-
TEMPORARY INVESTMENTS	94,161,090.28	90,941,271.62	86,740,060.32	75,270,522.93
FURNITURE AND EQUIPMENT	156,109.90	145,565.34	125,284.35	85,797.84
LESS ALLOWANCE FOR DEPRECIATION	(42,549.84)	(32,496.72)	(23,645.34)	(19,814.48)
TOTAL ASSETS	\$ 94,335,543.94	\$ 91,128,218.65	\$ 86,891,166.81	\$ 75,354,215.28
LIABILITIES				
VOUCHERS PAYABLE	\$ 84,416.45	\$ 117,602.59	\$ 198,842.27	\$ 173,001.06
LIABILITY FOR OUTSTANDING CLAIMS	-	-	-	334,313.00
UNEARNED PREMIUMS	2,258,476.71	2,616,586.68	2,256,465.76	2,457,944.92
TOTAL LIABILITIES	\$ 2,342,893.16	\$ 2,734,189.27	\$ 2,455,308.03	\$ 2,965,258.98
FUND EQUITY				
UNRESERVED FUND BALANCE	(145,471.09)	696,610.39	11,190,438.01	834,291.75
RESERVED ENCUMBRANCES	74,152.28	80,518.56	33,071.48	171,788.11
RESERVED FOR CATASTROPHIES	6,082,135.84	5,838,318.60	5,554,096.62	5,315,422.15
RESERVED OUTSTANDING CLAIMS	264,748.00	302,917.00	311,467.00	-
RESERVED NON-LAPSABLE BALANCES	2,444,367.49	652,560.31	464,674.48	1,999,618.38
RESERVED IN LIEU OF REINSURANCE	83,272,718.26	80,823,104.52	66,882,111.19	64,067,835.91
TOTAL FUND EQUITY	\$ 91,992,650.78	\$ 88,394,029.38	\$ 84,435,858.78	\$ 72,388,956.30
				•
TOTAL LIABILITIES AND FUND EQUITY	\$ 94,335,543.94	\$ 91,128,218.65	\$ 86,891,166.81	\$ 75,354,215.28

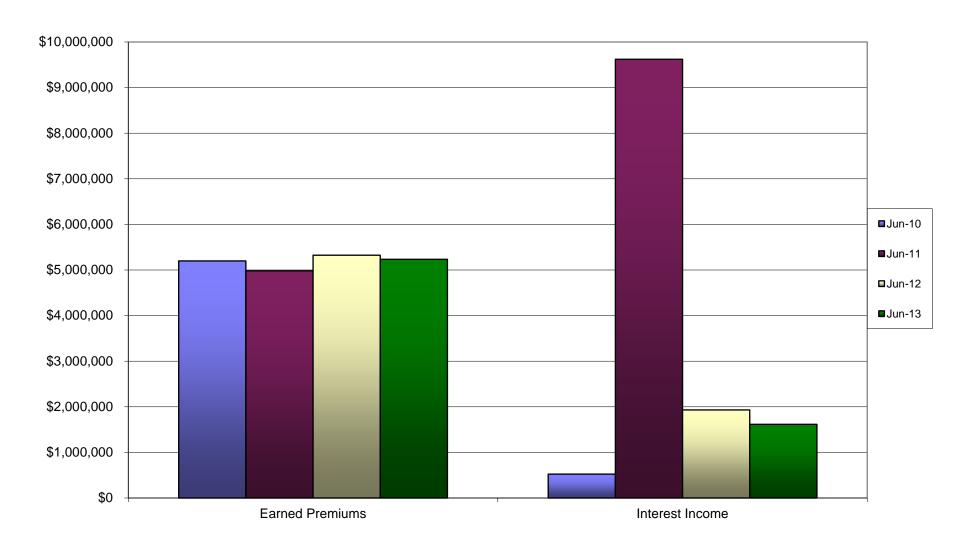
DEPARTMENT OF ENVIRONMENTAL PROTECTION COAL AND CLAY MINE SUBSIDENCE INSURANCE FUND STATEMENT OF CHANGES IN UNRESERVED FUND BALANCE FOR THE PERIODS ENDED JUNE 30

	FY 12 ENDING Jun-13	FY 11 ENDING Jun-12	FY 10 ENDING Jun-11	FY 09 ENDING Jun-10
UNRESERVED FUND BALANCE BEGINNING	\$696,610.39	\$11,190,438.01	\$834,291.75	\$1,080,490.91
ADD:				
RESERVE FOR OUTSTANDING CLAIMS - JULY 1	\$302,917.00	\$311,467.00	\$334,313.00	\$629,670.00
RESERVE IN LIEU OF REINSURANCE - JULY 1	80,823,104.52	66,882,111.19	64,067,835.91	60,284,649.00
PRIOR YEAR LAPSES	631,528.16	430,400.54	2,001,839.28	2,224,575.25
PRIOR UNEARNED/EARNED REVENUE ADJUSTMENT	-	-	(7,436.82)	-
EARNED PREMIUMS	5,234,454.68	5,324,318.61	4,982,405.23	5,198,850.40
INTEREST INCOME	1,615,706.22	1,931,257.23	9,621,223.27	523,532.64
MISCELLANEOUS INCOME	-		2,226.00	
TOTAL FUNDS AVAILABLE	\$89,304,320.97	\$86,069,992.58	\$81,836,697.62	\$69,941,768.20
LESS:				
CLAIMS PAID	\$1,020,006.95	\$1,174,415.42	\$717,522.42	\$705,958.06
ADMINISTRATIVE EXPENSES	2,010,749.80	1,944,994.32	1,924,696.07	1,743,476.00
(1) INTERFUND DISBURSEMENTS	90,118.92	85,532.54	84,885.53	88,255.81
(2) DEPRECIATION EXPENSE	29,113.12	25,056.90	17,159.64	9,718.92
PREMIUM REFUNDS	-	-	(38.21)	36,709.46
DEBT SERVICE EXPENDITURES	-	60.65		-
CURRENT COMMITMENTS	74,152.28	80,518.56	5,107.03	121,590.91
RESERVED - CATASTROPHES	243,817.24	284,221.98	238,674.46	4 000 040 00
RESERVED NON-LAPSABLE BALANCES	2,444,367.49	652,560.31	464,674.48	1,999,618.38
RESERVE FOR OUTSTANDING CLAIMS - JUNE 30	264,748.00	302,917.00	311,467.00	334,313.00
RESERVE IN LIEU OF REINSURANCE	83,272,718.26	80,823,104.52	66,882,111.19	64,067,835.91
TOTAL EXPENSES/COMMITMENTS & RESERVE	\$89,449,792.06	\$85,373,382.20	\$70,646,259.61	\$69,107,476.45
UNRESERVED FUND BALANCE ENDING	(\$145,471.09)	\$696,610.39	\$11,190,438.01	\$834,291.75

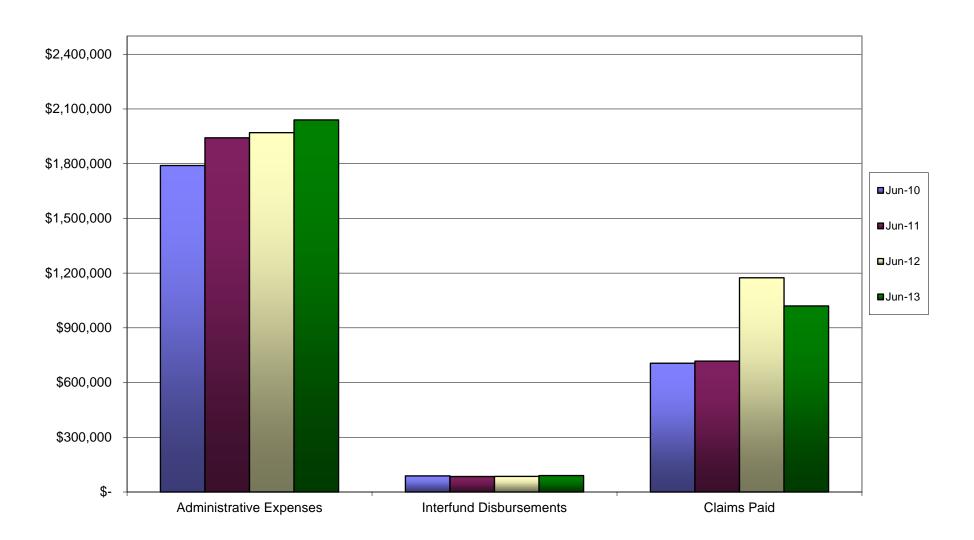
⁽¹⁾Interfund Disbursements reimburse the Department's General Fund for computer services utilized.

⁽²⁾Depreciation method utilized is straight line for five years.

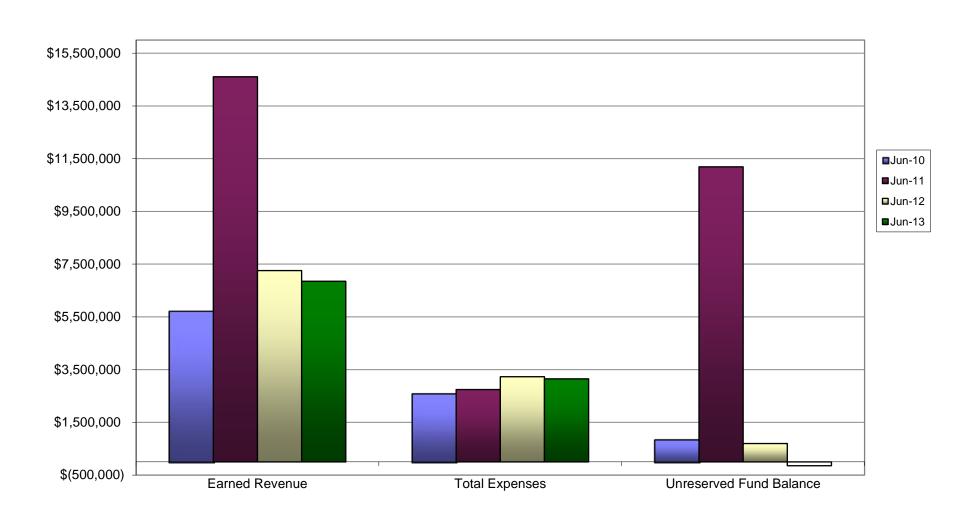
DEPARTMENT OF ENVIRONMENTAL PROTECTION COAL AND CLAY MINE SUBSIDENCE INSURANCE FUND EARNED REVENUE COMPARISON BY YEAR



DEPARTMENT OF ENVIRONMENTAL PROTECTION COAL AND CLAY MINE SUBSIDENCE INSURANCE FUND EXPENSE COMPARISON BY YEAR



DEPARTMENT OF ENVIRONMENTAL PROTECTION COAL AND CLAY MINE SUBSIDENCE INSURANCE FUND EARNED REVENUE, TOTAL EXPENSES AND UNRESERVED FUND BALANCE COMPARISON BY YEAR



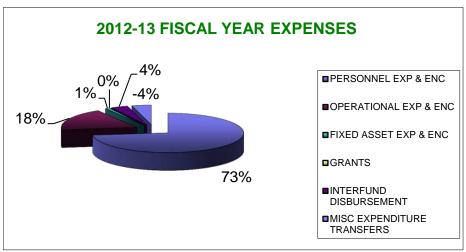
DEPARTMENT OF ENVIRONMENTAL PROTECTION COAL AND CLAY MINE SUBSIDENCE INSURANCE FUND STATEMENT OF CASH FLOWS FOR FISCAL YEARS 09-10 THROUGH 12-13

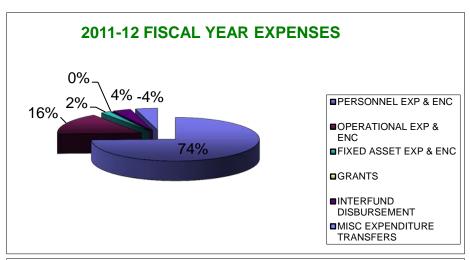
	12 FY ENDING	11 FY ENDING	10 FY ENDING	09 FY ENDING
OAOLLO INIVECTMENTO HILLYA	JUNE 2013	JUNE 2012	JUNE 2011	JUNE 2010
CASH & INVESTMENTS - JULY 1	\$ 90,941,271.62	\$ 86,740,060.32	\$ 75,270,522.93	\$ 72,241,410.86
SOURCES OF CASH				
PREMIUMS COLLECTED	\$ 4,876,344.71	\$ 5,684,439.54	\$ 4,773,489.26	\$ 5,474,136.61
INTEREST INCOME	1,615,706.22	1,931,257.23	9,621,223.27	523,532.64
MISCELLANEOUS INCOME	- · · · · -	· · · ·	2,226.00	, -
CHANGE IN CASH IN TRANSIT	12,984.81	(24,410.93)	(31,758.49)	2,416.54
	,	(,)	(= , = = =)	,
TOTAL SOURCES OF CASH	\$ 6,505,035.74	\$ 7,591,285.84	\$ 14,365,180.04	\$ 6,000,085.79
USES OF CASH				
EXPENSES PRIOR FY APPROPRIATIONS	\$ 101,550.71	\$ 67,345.42	\$ 141,602.76	\$ 415,419.19
EXPENSES CURRENT FY APPROPRIATIONS	3,150,480.23	3,241,489.44	2,779,881.10	2,609,908.40
CHANGE IN VOUCHER PAYABLE	33,186.14	81,239.68	(25,841.21)	(54,353.87)
		<u> </u>		
TOTAL USES OF CASH	\$ 3,285,217.08	\$ 3,390,074.54	\$ 2,895,642.65	\$ 2,970,973.72
NET CHANGE IN CASH	\$ 3,219,818.66	\$ 4,201,211.30	\$ 11,469,537.39	\$ 3,029,112.07
CASH & INVESTMENTS - JUNE 30	\$ 94,161,090.28	\$ 90,941,271.62	\$ 86,740,060.32	\$ 75,270,522.93
CASH & INVESTMENTS PER TREASURY DEPARTMENT	\$ 94,161,090.28	\$ 90,941,271.62	\$ 86,740,060.32	\$ 75,270,522.93

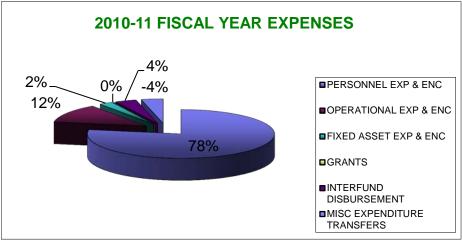
DEPARTMENT OF ENVIRONMENTAL PROTECTION COAL AND CLAY MINE SUBSIDENCE INSURANCE FUND ALLOCATION AND USE OF FUNDS

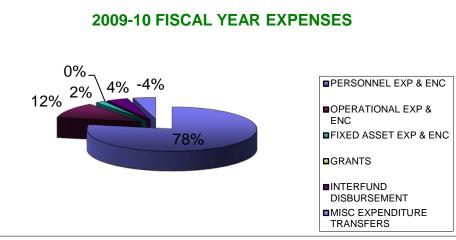
	FY	FY	FY	FY
FUNDS ALLOCATED	2012	2011	2010	2009
PERSONNEL	\$ 2,163,073.55	\$ 2,095,120.25	\$ 2,079,131.13	\$1,772,213.00
OPERATIONAL	925,881.08	1,273,834.46	1,019,760.00	1,147,893.00
FIXED ASSETS	78,000.00	80,000.00	53,000.00	50,000.00
GRANTS	475,000.00	150,000.00	150,000.00	-
INTERFUND DISBURSEMENTS	90,118.92	85,532.54	478,000.00	90,000.00
MISC EXPENDITURE TRANSFERS	(103,073.55)	(102,487.25)		(35,106.00)
TOTAL	\$ 3,629,000.00	\$3,582,000.00	\$3,693,000.00	\$ 3,025,000.00
FUNDS USED				
PERSONNEL EXP & ENC	1,811,429.02	1,797,173.87	1,790,549.81	1,680,578.08
OPERATIONAL EXP & ENC	452,103.27	386,442.69	287,936.71	253,562.96
FIXED ASSET EXP & ENC	20,482.16	45,608.91	52,815.29	37,203.54
GRANTS	-	-	-	-
INTERFUND DISBURSEMENT	90,118.92	85,532.54	84,885.53	88,255.81
MISC EXPENDITURE TRANSFERS	(103,073.55)	(102,487.25)		
TOTAL	\$ 2,271,059.82	\$ 2,212,270.76	\$ 2,129,296.21	\$ 1,966,855.20
FUNDS LAPSED				
PERSONNEL	351,644.53	297,946.38	288,581.32	149,274.11
OPERATIONAL	473,777.81	887,391.77	731,823.29	894,330.04
FIXED ASSET	57,517.84	34,391.09	184.71	12,796.46
GRANTS	475,000.00	150,000.00	150,000.00	-
INTERFUND DISBURSEMENTS	-	-	393,114.47	1,744.19
MISC EXPENDITURE TRANSFERS	-	-	-	
TOTAL	\$ 1,357,940.18	\$ 1,369,729.24	\$ 1,563,703.79	\$ 1,058,144.80

DEPARTMENT OF ENVIRONMENTAL PROTECTION COAL AND CLAY MINE SUBSIDENCE INSURANCE FUND EXPENSE COMPARISON PIE CHARTS

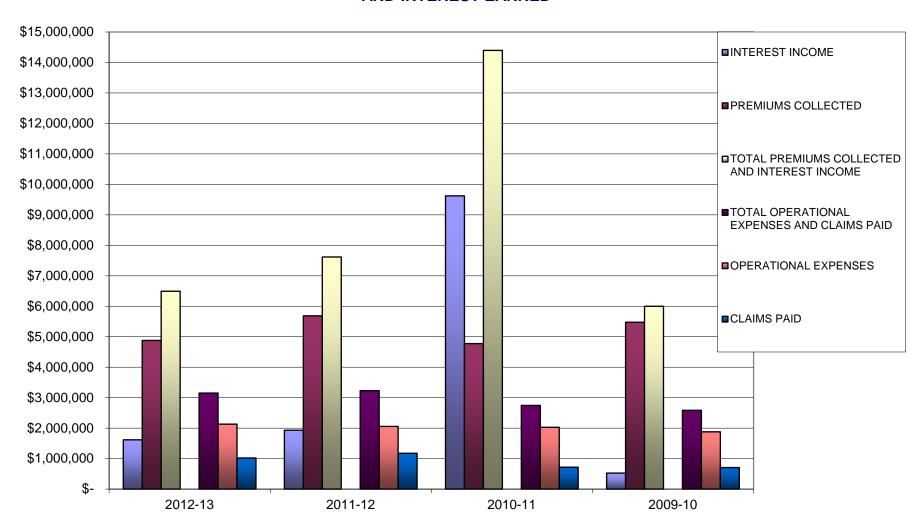








DEPARTMENT OF ENVIRONMENTAL PROTECTION COAL AND CLAY MINE SUBSIDENCE INSURANCE FUND COMPARISON OF CLAIMS PAID & OPERATIONAL EXPENSE VS PREMIUMS COLLECTED AND INTEREST EARNED



DEPARTMENT OF ENVIRONMENTAL PROTECTION COAL AND CLAY MINE SUBSIDENCE INSURANCE FUND USE OF CASH PIE CHARTS

