ATTACHMENT 3

FINANCIAL REPORT OFFICE OF COMPTROLLER OPERATIONS

DEPARTMENT OF ENVIRONMENTAL PROTECTION COAL AND CLAY MINE SUBSIDENCE INSURANCE FUND BALANCE SHEET FOR PERIODS ENDED JUNE 30

	FY 11 ENDING JUNE 2012	FY 10 ENDING JUNE 2011	FY 09 ENDING JUNE 2010	FY 08 ENDING JUNE 2009
ASSETS				
CASH IN TRANSIT	73,878.41	49,467.48	17,708.99	20,125.53
CASH	-	-	-	-
TEMPORARY INVESTMENTS	90,941,271.62	86,740,060.32	75,270,522.93	72,241,410.86
FURNITURE AND EQUIPMENT	145,565.34	125,284.35	85,797.84	48,594.30
LESS ALLOWANCE FOR DEPRECIATION	(32,496.72)	(23,645.34)	(19,814.48)	(10,095.56)
TOTAL ASSETS	\$ 91,128,218.65	\$ 86,891,166.81	\$ 75,354,215.28	\$72,300,035.13
LIABILITIES				
VOUCHERS PAYABLE	\$ 117,602.59	\$ 198,842.27	\$ 173,001.06	\$ 118,647.19
LIABILITY FOR OUTSTANDING CLAIMS	-	-	334,313.00	629,670.00
UNEARNED PREMIUMS	2,616,586.68	2,256,465.76	2,457,944.92	2,454,671.06
TOTAL LIABILITIES	\$ 2,734,189.27	\$ 2,455,308.03	\$ 2,965,258.98	\$ 3,202,988.25
FUND EQUITY				
UNRESERVED FUND BALANCE	696,610.39	11,190,438.01	834,291.75	1,080,490.91
RESERVED ENCUMBRANCES	80,518.56	33,071.48	171,788.11	108,868.90
RESERVED FOR CATASTROPHIES	5,838,318.60	5,554,096.62	5,315,422.15	5,041,715.33
RESERVED OUTSTANDING CLAIMS	302,917.00	311,467.00	-	-
RESERVED NON-LAPSABLE BALANCES	652,560.31	464,674.48	1,999,618.38	2,581,322.74
RESERVED IN LIEU OF REINSURANCE	80,823,104.52	66,882,111.19	64,067,835.91	60,284,649.00
TOTAL FUND EQUITY	\$ 88,394,029.38	\$ 84,435,858.78	\$ 72,388,956.30	\$ 69,097,046.88
TOTAL LIABILITIES AND FUND EQUITY	\$ 91,128,218.65	\$ 86,891,166.81	\$ 75,354,215.28	\$ 72,300,035.13

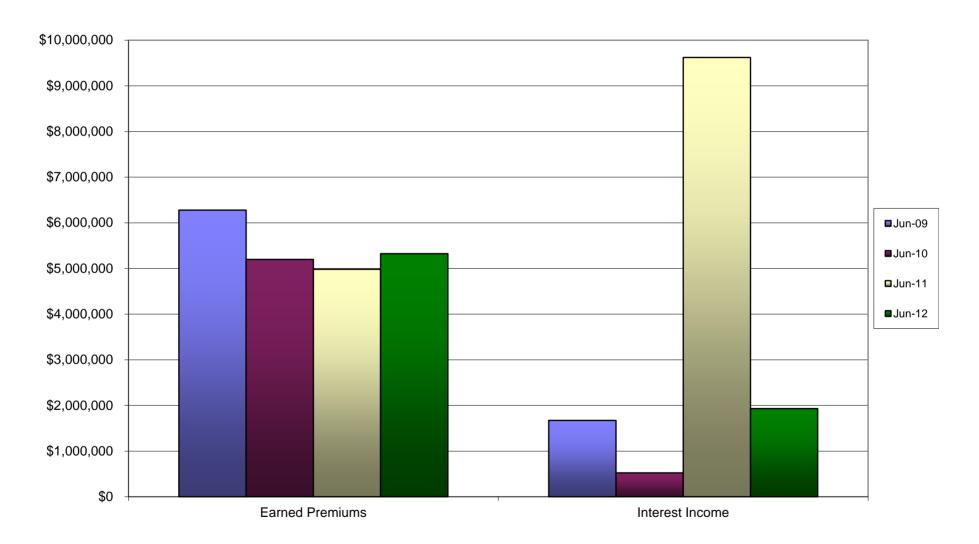
DEPARTMENT OF ENVIRONMENTAL PROTECTION COAL AND CLAY MINE SUBSIDENCE INSURANCE FUND STATEMENT OF CHANGES IN UNRESERVED FUND BALANCE FOR THE PERIODS ENDED JUNE 30

	FY 011 ENDING Jun-12	FY 10 ENDING Jun-11	FY 09 ENDING Jun-10	FY 08 ENDING Jun-09
UNRESERVED FUND BALANCE BEGINNING	\$11,190,438.01	\$834,291.75	\$1,080,490.91	\$57,584,500.85
ADD:				
RESERVE FOR OUTSTANDING CLAIMS - JULY 1	\$311,467.00	\$334,313.00	\$629,670.00	\$345,641.00
RESERVE IN LIEU OF REINSURANCE - JULY 1	66,882,111.19	64,067,835.91	60,284,649.00	-
PRIOR YEAR LAPSES	430,400.54	2,001,839.28	2,224,575.25	1,567,695.89
PRIOR UNEARNED/EARNED REVENUE ADJUSTMENT	-	(7,436.82)	-	-
EARNED PREMIUMS	5,324,318.61	4,982,405.23	5,198,850.40	6,278,631.37
INTEREST INCOME	1,931,257.23	9,621,223.27	523,532.64	1,672,899.78
MISCELLANEOUS INCOME	-	2,226.00	-	
TOTAL FUNDS AVAILABLE	\$86,069,992.58	\$81,836,697.62	\$69,941,768.20	\$67,449,368.89
LESS:				
CLAIMS PAID	\$1,174,415.42	\$717,522.42	\$705,958.06	\$537,562.24
ADMINISTRATIVE EXPENSES	1,944,994.32	1,924,696.07	1,743,476.00	2,124,639.10
(1) INTERFUND DISBURSEMENTS	85,532.54	84,885.53	88,255.81	65,514.14
(2) DEPRECIATION EXPENSE	25,056.90	17,159.64	9,718.92	14,487.48
PREMIUM REFUNDS	-	(38.21)	36,709.46	36,539.92
DEBT SERVICE EXPENDITURES	60.65	-	-	-
CURRENT COMMITMENTS	80,518.56	5,107.03	121,590.91	94,493.36
RESERVED - CATASTROPHES	284,221.98	238,674.46	-	-
RESERVED NON-LAPSABLE BALANCES	652,560.31	464,674.48	1,999,618.38	2,581,322.74
RESERVE FOR OUTSTANDING CLAIMS - JUNE 30	302,917.00	311,467.00	334,313.00	629,670.00
RESERVE IN LIEU OF REINSURANCE	80,823,104.52	66,882,111.19	64,067,835.91	60,284,649.00
TOTAL EXPENSES/COMMITMENTS & RESERVE	\$85,373,382.20	\$70,646,259.61	\$69,107,476.45	\$66,368,877.98
UNRESERVED FUND BALANCE ENDING	\$696,610.39	\$11,190,438.01	\$834,291.75	\$1,080,490.91

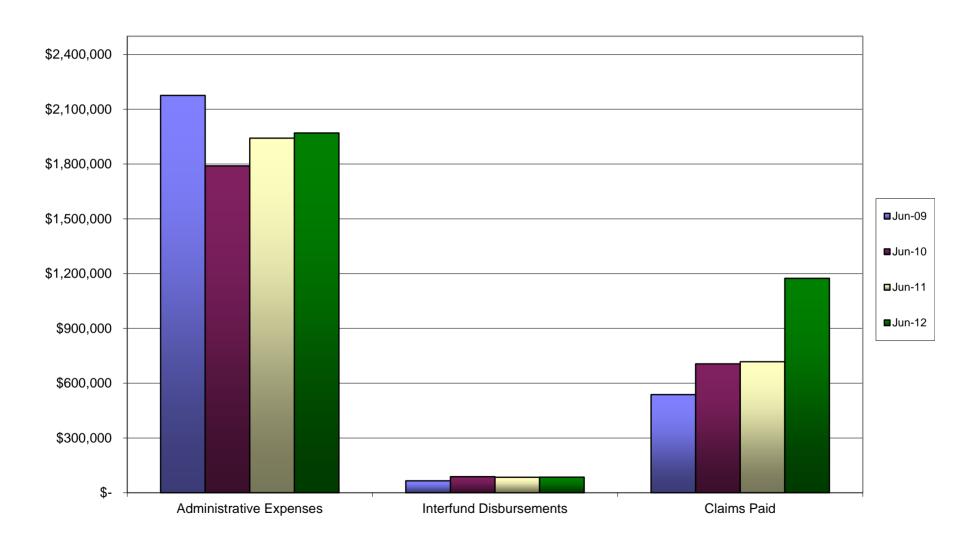
⁽¹⁾Interfund Disbursements reimburse the Department's General Fund for computer services utilized.

⁽²⁾Depreciation method utilized is straight line for five years.

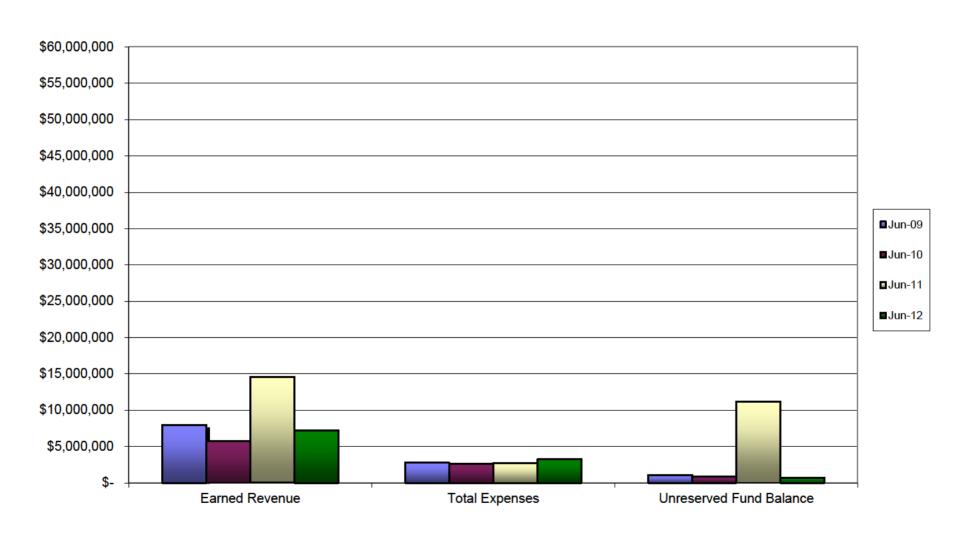
DEPARTMENT OF ENVIRONMENTAL PROTECTION COAL AND CLAY MINE SUBSIDENCE INSURANCE FUND EARNED REVENUE COMPARISON BY YEAR



DEPARTMENT OF ENVIRONMENTAL PROTECTION COAL AND CLAY MINE SUBSIDENCE INSURANCE FUND EXPENSE COMPARISON BY YEAR



DEPARTMENT OF ENVIRONMENTAL PROTECTION COAL AND CLAY MINE SUBSIDENCE INSURANCE FUND EARNED REVENUE, TOTAL EXPENSES AND UNRESERVED FUND BALANCE COMPARISON BY YEAR



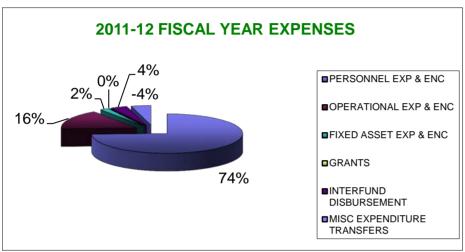
DEPARTMENT OF ENVIRONMENTAL PROTECTION COAL AND CLAY MINE SUBSIDENCE INSURANCE FUND STATEMENT OF CASH FLOWS FOR FISCAL YEARS 08-09 THROUGH 11-12

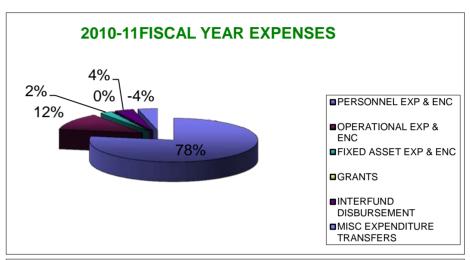
	11 FY ENDING JUNE 2012	10 FY ENDING JUNE 2011	09 FY ENDING JUNE 2010	08 FY ENDING JUNE 2009
CASH & INVESTMENTS - JULY 1	\$ 86,740,060.32	\$ 75,270,522.93	\$ 72,241,410.86	\$ 67,464,842.62
SOURCES OF CASH				
PREMIUMS COLLECTED	\$ 5,684,439.54	\$ 4,773,489.26	\$ 5,474,136.61	\$ 6,057,306.03
INTEREST INCOME	1,931,257.23	9,621,223.27	523,532.64	1,672,899.78
MISCELLANEOUS INCOME	(04.440.00)	2,226.00	- 0 440 54	(20,425,52)
CHANGE IN CASH IN TRANSIT	(24,410.93)	(31,758.49)	2,416.54	(20,125.53)
TOTAL SOURCES OF CASH	\$ 7,591,285.84	\$ 14,365,180.04	\$ 6,000,085.79	\$ 7,710,080.28
USES OF CASH				
EXPENSES PRIOR FY APPROPRIATIONS	\$ 67,345.42	\$ 141,602.76	\$ 415,419.19	\$ 34,668.31
EXPENSES CURRENT FY APPROPRIATIONS	3,241,489.44	2,779,881.10	2,609,908.40	2,763,183.90
CHANGE IN VOUCHER PAYABLE	81,239.68	(25,841.21)	(54,353.87)	135,659.83
TOTAL USES OF CASH	\$ 3,390,074.54	\$ 2,895,642.65	\$ 2,970,973.72	\$ 2,933,512.04
NET CHANGE IN CASH	\$ 4,201,211.30	\$ 11,469,537.39	\$ 3,029,112.07	\$ 4,776,568.24
CASH & INVESTMENTS - JUNE 30	\$ 90,941,271.62	\$ 86,740,060.32	\$ 75,270,522.93	\$ 72,241,410.86
CASH & INVESTMENTS PER TREASURY DEPARTMENT	\$ 90,941,271.62	\$ 86,740,060.32	\$ 75,270,522.93	\$ 72,241,410.86

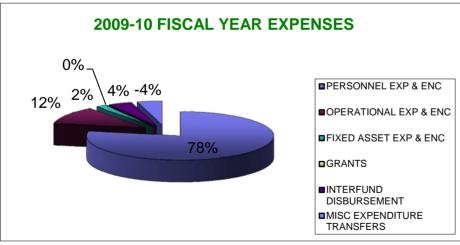
DEPARTMENT OF ENVIRONMENTAL PROTECTION COAL AND CLAY MINE SUBSIDENCE INSURANCE FUND ALLOCATION AND USE OF FUNDS

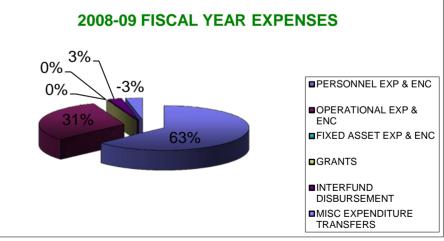
	FY	FY	FY	FY
FUNDS ALLOCATED	2011	2010	2009	2008
PERSONNEL	\$ 2,095,120.25	\$2,079,131.13	\$1,772,213.00	\$ 2,143,834.55
OPERATIONAL	1,273,834.46	1,019,760.00	1,147,893.00	963,753.00
FIXED ASSETS	80,000.00	53,000.00	50,000.00	62,000.00
GRANTS	150,000.00	150,000.00	-	-
INTERFUND DISBURSEMENTS	85,532.54	478,000.00	90,000.00	350,000.00
MISC EXPENDITURE TRANSFERS	(102,487.25)	(86,891.13)	(35,106.00)	(80,587.55)
TOTAL	\$ 3,582,000.00	\$3,693,000.00	\$3,025,000.00	\$3,439,000.00
FUNDS USED				
PERSONNEL EXP & ENC	1,797,173.87	1,790,549.81	1,680,578.08	1,581,600.46
OPERATIONAL EXP & ENC	386,442.69	287,936.71	253,562.96	771,213.68
FIXED ASSET EXP & ENC	45,608.91	52,815.29	37,203.54	-
GRANTS	-	-	-	-
INTERFUND DISBURSEMENT	85,532.54	84,885.53	88,255.81	65,514.14
MISC EXPENDITURE TRANSFERS	(102,487.25)	(86,891.13)	(92,745.19)	(80,587.55)
TOTAL	\$ 2,212,270.76	\$ 2,129,296.21	\$ 1,966,855.20	\$2,337,740.73
FUNDS LAPSED				
PERSONNEL	297,946.38	288,581.32	149,274.11	562,234.09
OPERATIONAL	887,391.77	731,823.29	894,330.04	192,539.32
FIXED ASSET	34,391.09	184.71	12,796.46	62,000.00
GRANTS	150,000.00	150,000.00	-	-
INTERFUND DISBURSEMENTS	-	393,114.47	1,744.19	284,485.86
MISC EXPENDITURE TRANSFERS	-	-	-	-
TOTAL	\$ 1,369,729.24	\$1,563,703.79	\$1,058,144.80	\$1,101,259.27

DEPARTMENT OF ENVIRONMENTAL PROTECTION COAL AND CLAY MINE SUBSIDENCE INSURANCE FUND EXPENSE COMPARISON PIE CHARTS

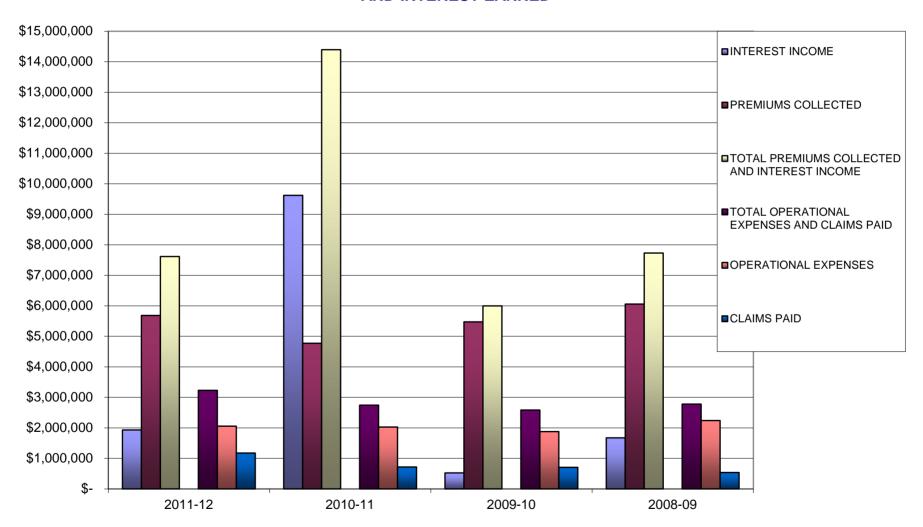








DEPARTMENT OF ENVIRONMENTAL PROTECTION COAL AND CLAY MINE SUBSIDENCE INSURANCE FUND COMPARISON OF CLAIMS PAID & OPERATIONAL EXPENSE VS PREMIUMS COLLECTED AND INTEREST EARNED



DEPARTMENT OF ENVIRONMENTAL PROTECTION COAL AND CLAY MINE SUBSIDENCE INSURANCE FUND USE OF CASH PIE CHARTS

