





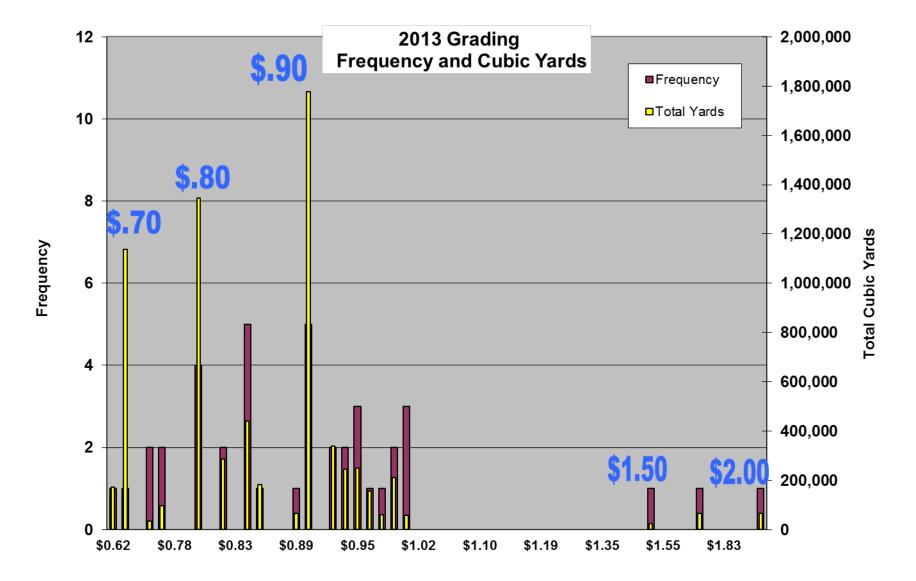


Bureau of Mining Programs

## 2014 Bond Rate Guidelines for the Calculation of Land Reclamation Bonds on Coal Mining Operations

MRAB Meeting October 24, 2013

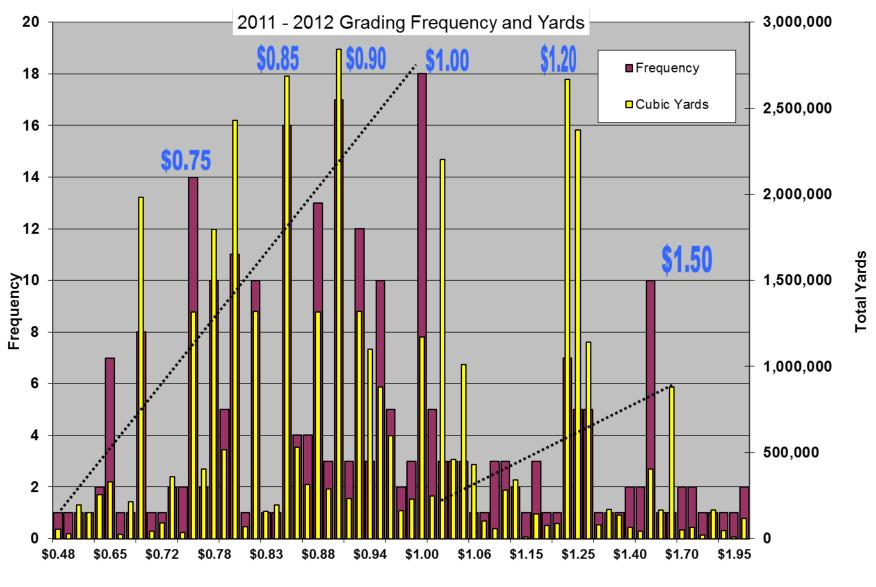
	DESCRIPTION	QUANTITIES	UNIT PRICE	TOTAL	UNIT PRICE	TOTAL	UNIT PRICE	TOTAL		
Reclamation Project	Task	Cubic Yards	Cost per CY	Low Project Bid	Cost per CY	2nd Project Bid	Cost per CY	3rd Project Bid		
OSM 16(0886,3316)101.1	Grading	183,000	\$0.85	\$155,550.00	\$0.92	\$168,360.00	\$0.86	\$157,380.00		
OSM 54(3101)104.1	Grading									
	A) Grading Area A	31,150	\$0.74	\$23,051.00	\$0.80	\$24,920.00	\$1.00	\$31,150.00		
	B) Grading Area A to B	65,750	\$0.89	\$58,517.50	\$1.75	\$115,062.50	\$2.00	\$131,500.00		
	C) Grading Area B	3,250	\$0.74	\$2,405.00	\$0.80	\$2,600.00	\$1.00	\$3,250.00		
OSM 56(5035)101.1	Grading	72,300	\$0.94	\$67,962.00	\$0.85	\$61,455.00	\$0.75	\$54,225.00		
OSM 17(7162)101.1	Grading	172,000	\$0.94	\$161,680.00	\$0.64	\$110,080.00	\$0.80	\$137,600.00		
OSM 32(2436)104.1	Grading	60,850	\$0.90	\$54,765.00	\$0.95	\$57,807.50	\$0.98	\$59,633.00		
OSM 03(6340)101.1	Grading									
	A. Site A	221,000	\$0.90	\$198,900.00	\$0.82	\$181,220.00	\$0.90	\$198,900.00		
	B. Site B	65,000	\$0.85	\$55,250.00	\$0.85	\$55,250.00	\$0.82	\$53,300.00		
OSM 16(2841)101.1	Grading	135,600	\$0.90	\$122,040.00	\$0.90	\$122,040.00	\$0.95	\$128,820.00		
OSM 65(0896)101.1	A. Grading	54,000	\$0.85	\$45,900.00	\$0.95	\$51,300.00	\$0.99	\$53,460.00		
OSM 10(0753)102.1	Grading	156,000	\$0.99	\$154,440.00	\$0.92	\$143,520.00	\$0.96	\$149,760.00		
OSM 17(4433)101.1	Grading	24,000	\$0.75	\$18,000.00	\$1.50	\$36,000.00	\$1.00	\$24,000.00		
OSM 17(4544,4545)101.1	Grading	1,138,657	\$0.70	\$797,059.90	\$0.80	\$910,925.60	\$0.90	\$1,024,791.30		
11		2,382,557	\$0.80	\$1,915,520.40	\$0.86	\$2,040,540.60	\$0.93	\$2,207,769.30	\$0.86	\$2,054,610.10



**Cost Per Cubic Yard** 

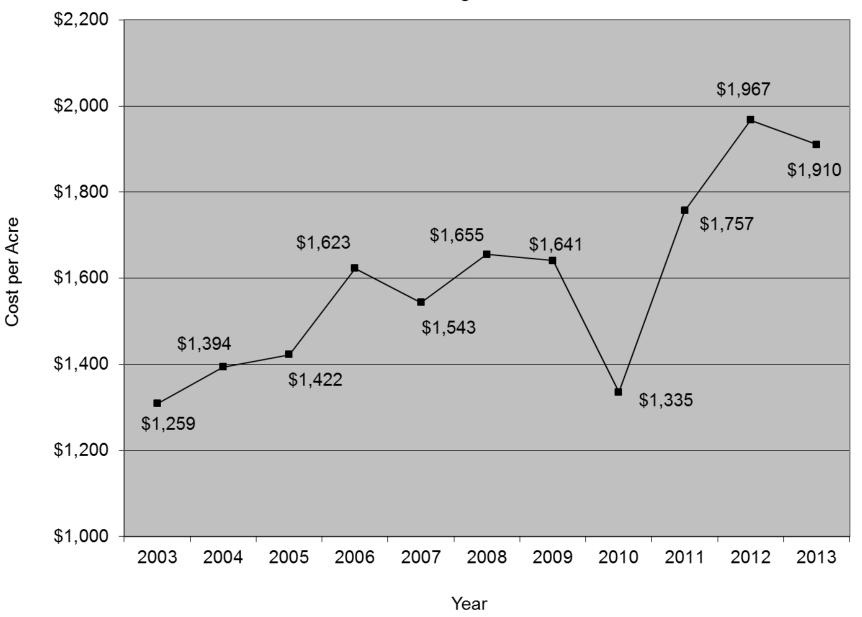
Unit	2011 Total	2011	2012 Total	2012	2013	2013	Combined Total	Combined			
Cost	CY	Freq	CY	Freq	Total CY	Freq	CY	Freq			
\$0.48			53,900	1			53,900	1	\$25,872		
\$0.55	29,370	1					29,370	1	\$16,154		
\$0.58	193,705	1					193,705	1	\$112,349		
\$0.60	152,000	1					152,000	1	\$91,200		
\$0.62	Í		81,900	1	172,000	1	253,900	2	\$157,418		
\$0.65	328,170	7			·		328,170	7	\$213,311		
\$0.66	23,750	1					23,750	1	\$15,675		
\$0.69	215,000	1					215,000	1	\$148,350		
\$0.70	400,152	4	443,715	3	1,138,657	1	1,982,524	8	\$1,387,767		
\$0.71	44,291	1					44,291	1	\$31,447		
\$0.72	91,500	1					91,500	1	\$65,880		
\$0.73	142,101	1	218,000	1			360,101	2	\$262,874		
\$0.74					34,400	2	34,400	2	\$25,456		
\$0.75	1,216,520	11	3,800	1	96,300	2	1,316,620	14	\$987,465		
\$0.77	405,053	2					405,053	2	\$311,891		
\$0.78	340,335	5	1,454,726	5			1,795,061	10	\$1,400,148		
\$0.79	91,627	2	424,182	3			515,809	5	\$407,489		
\$0.80	572,260	4	511,596	3	1,345,057	4	2,428,913	11	\$1,943,130		
\$0.81			70,000	1			70,000	1	\$56,700		
\$0.82	976,495	6	57,339	2	286,000	2	1,319,834	10	\$1,082,264		
\$0.83			156,950	1			156,950	1	\$162,712		
\$0.84	193,705	1					193,705	1	\$2,280,020		
\$0.85	608,075	5	1,638,161	6	439,300	5	2,685,536	16	\$2,280,020		
\$0.86	218,370	2	129,000	1	183,000	1	530,370	4	\$456,118		
\$0.87	195,500	2	117,782	2			313,282	4	\$272,555		
\$0.88	558,636	5	757,222	8			1,315,858	13	\$1,157,955		
\$0.89	162,000	1	59,458	1	65,750	1	287,208	3	\$255,615		
\$0.90	763,500	8	301,600	4	1,777,107	5	2,842,207	17	\$2,555,144		
\$0.91			231,307	3			231,307	3	\$210,489		
\$0.92	520,550	7	461,300	3	339,000	2	1,320,850	12	\$1,215,182		
\$0.94			857,000	1	244,300	2	1,101,300	3	\$1,035,222		
\$0.95	332,010	4	298,500	3	250,450	3	880,960	10	\$836,912		
\$0.96	158,500	3	282,523	1	156,000	1	597,023	5	\$573,142		
\$0.98	•		102,800	1	60,850	1	163,650	2	\$160,377		
\$0.99	17,500	1	,		210,000	2	227,500	3	\$225,225		
\$1.00	696,070	11	440,550	5	34,400	2	1,171,020	18	\$1,171,020	25,632,627	\$0.92

\$1.02	182,260	4	66,000	1			248,260	5	\$253,225		
\$1.03	23,760	1	2,179,600	2			2,203,360	3	\$2,269,461		
\$1.04	101,650	1	358,840	2			460,490	3	\$478,910		
\$1.05	66,000	1	946,600	2			1,012,600	3	\$1,063,230		
\$1.06	429,000	1					429,000	1	\$454,740		
\$1.08			104,000	1			104,000	1	\$112,320		
\$1.00					58,400	3	58,400	3	\$58,400		
\$1.10			282,565	3			282,565	3	\$310,822		
\$1.11			341,560	2			341,560	2	\$379,132		
\$1.15			11,100	1			11,100	1	\$12,765		
\$1.17			145,090	3			145,090	3	\$169,755		
\$1.18			77,700	1			77,700	1	\$91,686		
\$1.19			89,400	1			89,400	1	\$106,386		
\$1.20			2,668,500	7			2,668,500	7	\$3,202,200		
\$1.25			2,373,250	5			2,373,250	5	\$2,966,563		
\$1.30			1,139,670	5			1,139,670	5	\$1,481,571		
\$1.31			81,900	1			81,900	1	\$107,289		
\$1.35			169,500	1			169,500	1	\$228,825		
\$1.37			135,400	1			135,400	1	\$185,498		
\$1.40			63,760	2			63,760	2	\$89,264		
\$1.43			42,650	2			42,650	2	\$60,990		
\$1.50	66,000	1	313,090	8	24,000	1	403,090	10	\$604,635	12,541,245	\$1.17
\$1.55			165,900	1			165,900	1	\$257,145		
\$1.62			880,600	1			880,600	1	\$1,426,572	13,587,745	\$1.20
\$1.70			51,660	2			51,660	2	\$87,822		
\$1.75	440	1			65,750	1	66,190	2	\$115,833		
\$1.80			21,600	1			21,600	1	\$38,880		
\$1.83			165,900	1			165,900	1	\$303,597		
\$1.85			45,750	1			45,750	1	\$84,638		
\$1.95			7,600	1			7,600	1	\$14,820		
\$2.00			50,260	1	65,750	1	116,010	2	\$232,020	14,062,455	\$1.23



**Cost Per Cubic Yard** 

## Revegetation Trend



## **Summary of Calculated Bond Rates by Task**

Proposed I	Rates
------------	-------

		2011 wgt		2012 wgt		2013 wgt		11-13					
	Unit	ave	2011 amt	ave	2012 amt	ave	2013 amt	Weiahted	2012	2013	2014		
Grading1	Yd	\$0.82	3,452,835	\$1.10	7,345,802.0	\$0.86	2,382,557	\$0.98	\$0.75	\$0.85	\$0.95		
Grading2	Yd								\$1.00	\$1.15	\$1.20		
Select Grading	Acre	\$1,545.00	11.7						\$1,075.00	\$1,075.00	\$1,075.00		
Reveg	Acre	\$1,757.21	328.6	\$1,967.28	296.6	\$1,910.21	237.8	\$1,871.57	\$1,500.00	\$1,600.00	\$1,800.00		
Trees	each	\$2.27	55,190.0	\$2.29	77,090.0	\$2.16	66,570.0						
Ditch Ex	Yd	\$6.96	6,125.0	\$7.17	82,660.0	<b>\$5.56</b>	3,592	\$7.09	\$5.00	\$6.80	\$7.00		
Jute	sq yd	\$2.95	1,305.0	\$4.18	5,510.0	\$2.82	4,676	\$3.48	\$3.50	\$3.80	\$3.50		
HV Erosion	sq yd	\$3.94	1,835.0	\$4.13	31,920.0	\$2.33	6,815	\$3.82	\$3.00	\$3.70	\$3.70		
AASHTO No. 1	Ton	\$30.18	1,470.0	\$27.27	850.0	\$29.41	31,592	\$29.39	\$30.00	\$28.00	\$29.00		
AASHTO No. 57	Ton	\$25.99	24.0	\$30.50	559.0	\$21.89	24	\$29.98	\$25.00	\$30.00	\$30.00		
R3	Ton	\$25.83	55.0	\$37.10	130.0			\$33.75	\$26.00	\$32.00	\$33.00		
R4	Ton	\$27.63	1,500.0	\$28.70	413.0			\$25.47	\$21.00	\$25.00	\$25.00		
R5	Ton	\$34.33	95.0	\$41.42	186.0			\$25.14	\$23.00	\$25.00	\$25.00		
Geotex	sq yd	\$3.03	2,760.0	\$2.61	3,295.0	\$2.32	300	\$2.78	\$3.00	\$2.80	\$2.80		
PVC lining	sq yd	\$12.18	1,200.0					\$12.18	\$12.00	\$12.00	\$12.00		
Lime	Ton	\$44.96	1,756.7	\$43.91	655.0	\$43.03	1,313	\$44.10					
Subdrain	foot	\$22.07	1,050.0	\$17.09	3,215.0	\$19.82	5,360	\$19.16	\$16.00	\$16.30	\$19.00		
Mulch	Acre	\$779.15	337.8	\$763.38	265.7	\$804.37	258.3	\$781.85	<u>-</u>				
Seed Bed Prep	Acre	\$213.05	356.6	\$216.83	274.2	\$215.52	258.3	\$214.93	_				
Seed	Acre	\$300.27	467.2	\$267.74	369.9	\$258.30	216.3	\$280.23	<u>-</u>				

	2012	2012	2013	2013	2014	2014
Reveg Tot	\$1,500.00	\$1,500.00	\$1,600.00	\$1,600.00	\$1,800.00	\$1,800.00
Mulch	\$665.00	\$665.00	\$700.00	\$700.00	\$800.00	\$800.00
Seed Bed	\$195.00	\$195.00	\$200.00	\$200.00	\$215.00	\$215.00
Seed	\$220.00		\$260.00		\$280.00	
	\$420.00	\$640.00	\$440.00	\$700.00	\$505.00	\$785.00
	Pasture	w/seed	Pasture	w/seed	Pasture	w/seed









Bureau of Mining Programs

## Bruce Carl Bureau of Mining Programs 717-787-5103 brcarl@pa.gov