

AEPS Annual Report Overview

Compliance Year 2020



AEPS Tier Obligations

| AEPS Requirements by Reporting Year* | | | | | | |
|--------------------------------------|-------------------------------|-------------------------|--------------------|--------------------|--|--|
| Reporting Year | Time Period | Tier I (includes solar) | Solar PV | Tier II | | |
| 1 | 2/28/07 - 5/31/07 | 1.50% | 0.00% | 4.20% | | |
| 2 | 6/1/07 - 5/31/08 | 1.50% | 0.00% | 4.20% | | |
| 3 | 6/1/08 - 5/31/09 | 2.00% | 0.01% | 4.20% | | |
| 4 | 6/1/09 - 5/31/10 | 2.50% | 0.01% | 4.20% | | |
| 5 | 6/1/10 - 5/31/11 | 3.00% | 0.02% | 6.20% | | |
| 6 | 6/1/11 - 5/31/12 | 3.50% | 0.03% | 6.20% | | |
| 7 | 6/1/12 - 5/31/13 | 4.00% | 0.05% | 6.20% | | |
| 8 | 6/1/13 - 5/31/14 | 4.50% | 0.08% | 6.20% | | |
| 9 | 6/1/14 - 5/31/15 | 5.00% | 0.14% | 6.20% | | |
| 10 | 6/1/15 - 5/31/16 | 5.50% | 0.25% | 8.20% | | |
| 11 | 6/1/16 - 5/31/17 | 6.00% | 0.29% | 8.20% | | |
| 12 | 6/1/17 - 5/31/18 | 6.50% | 0.34% | 8.20% | | |
| 13 | 6/1/18 - 5/31/19 | 7.00% | 0.39% | 8.20% | | |
| <mark>14</mark> | <mark>6/1/19 - 5/31/20</mark> | <mark>7.50%</mark> | <mark>0.44%</mark> | <mark>8.20%</mark> | | |
| 15 | 6/1/20 - 5/31/21 | 8.00% | 0.50% | 10.00% | | |

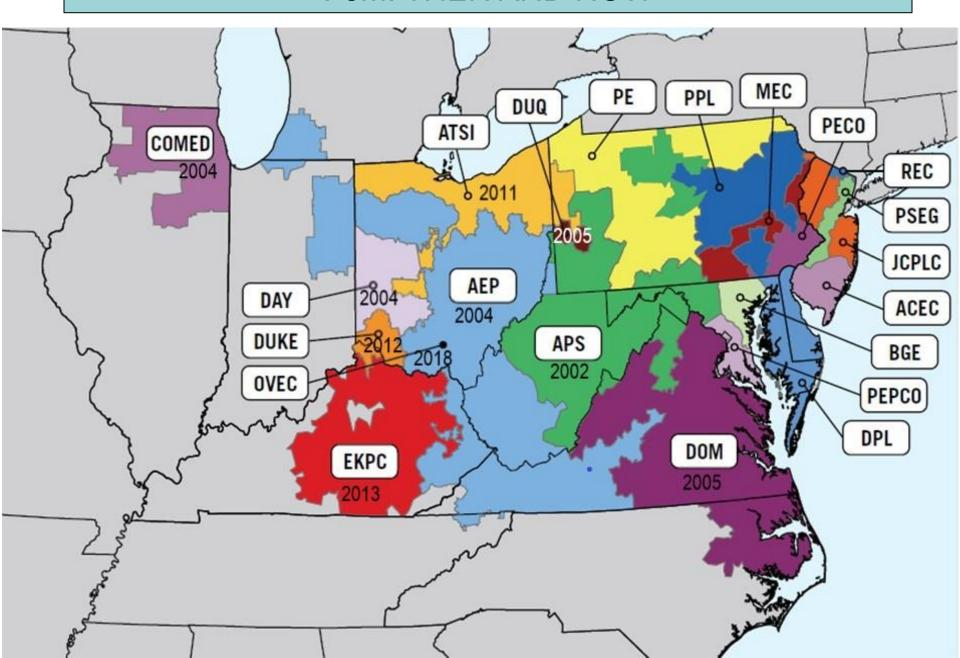
^{*} Percent of Total Electric Sales



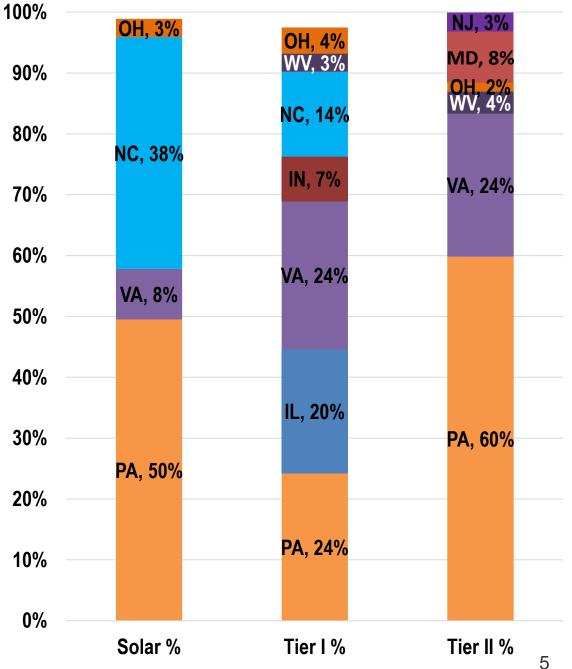
Compliance by Tier - 2020

| Tier | Credits Required | Credits Retired | Credit Shortfall (ACPs Req.) | Weighted Average Credit Price | Purchase Cost of Retired Credits |
|-------|---------------------|--------------------|---------------------------------------|----------------------------------------|----------------------------------|
| Solar | 616,361 | 614,926 | 1,435 | \$37.00 | \$22,593,048.12 |
| ı | 10,120,783 | 10,086,046 | 34,737 | \$7.87 | \$78,658,825.46 |
| II | 11,240,632 | 11,203,559 | 37,073 | \$1.92 | \$21,280631.03 |

PJM: THEN AND NOW

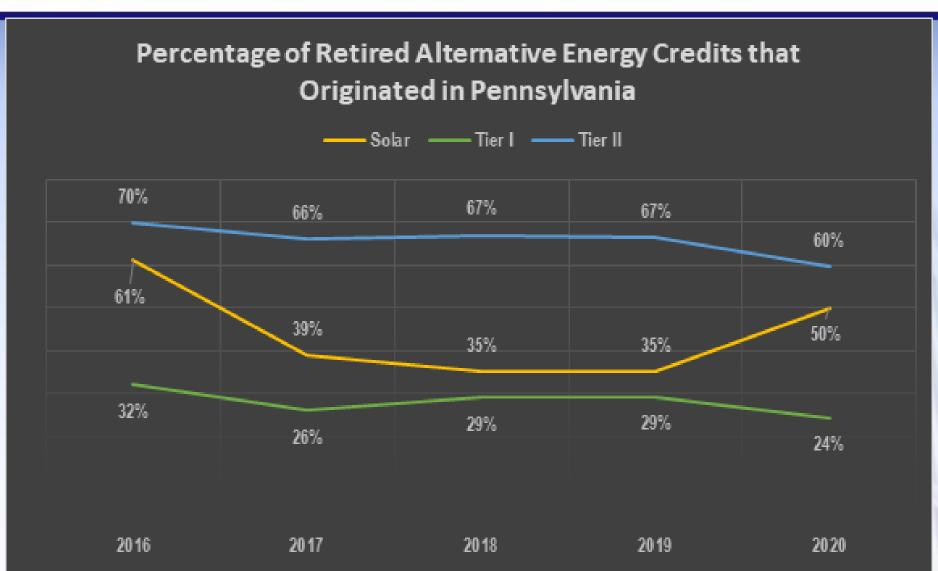


Retired Credits by State



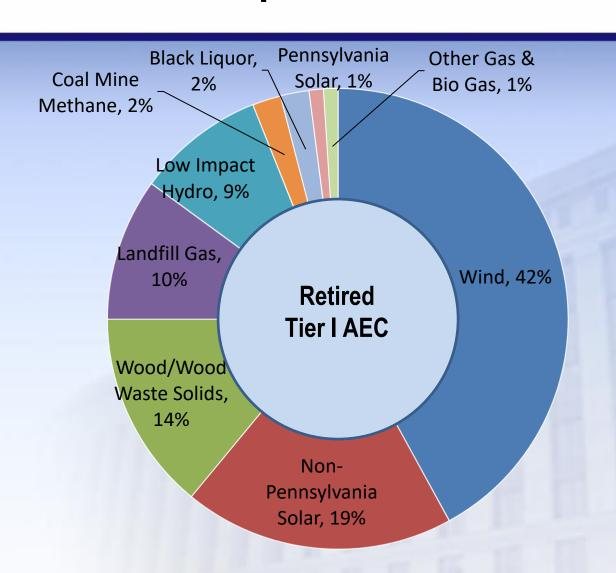


In-State vs. Out-of-State: 2016 - 2020



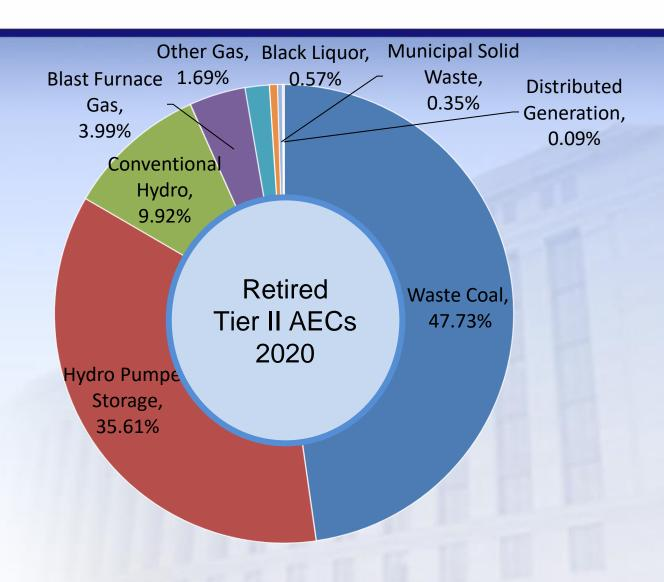


Tier I Compliance Resources



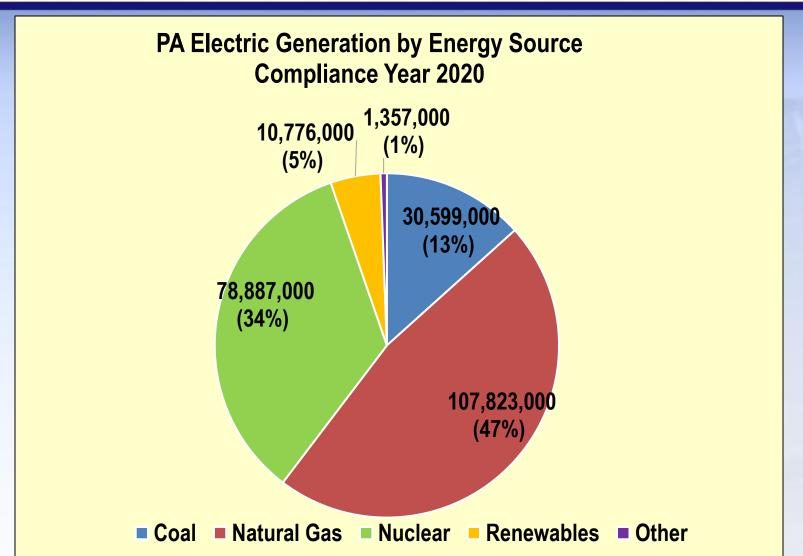


Tier II Compliance Resources



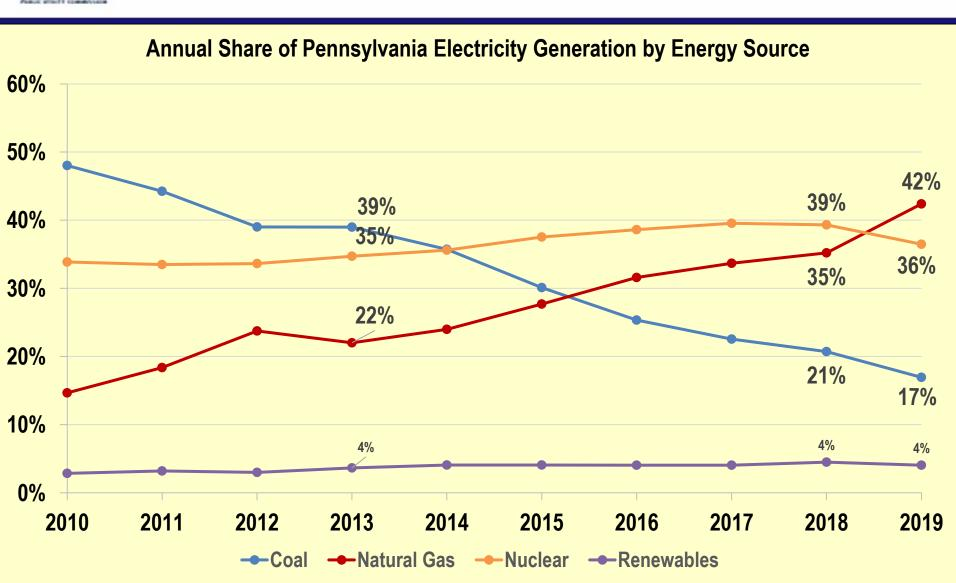


PA Energy Portfolio





PA Energy Portfolio





Contact Information

Joe Sherrick
Supervisor, Policy & Planning
Technical Utility Services
josherrick@pa.gov
(717) 787-5369