Pennsylvania Public Water System Compliance Report for 2016

Table of Contents

1.	Introduction to Pennsylvania's Safe Drinking Water Program	Page 1
1.	 Public Water System Definitions 	1
	 Background 	2
	 Sources of Drinking Water Contamination 	3
	 Improved Public Health Protection 	3
	 Waterborne Disease Outbreaks 	4
	 Figure 1. Pennsylvania Waterborne Disease Outbreaks 	6
	 Reducing Lead in Drinking Water 	6
	 Monitoring/Reporting Requirements 	° 7
	 Variances and Exemptions 	7
	Consumer Confidence Reports	8
	Public Notification	8
	Regulation Development	8
	• Regulation Development	0
2.	PWS Profile and Compliance Summary	9
	General Statistics	9
	Compliance Action Summary	10
	PWS Profile	10
	• Figure 2. Number of Systems/Population by Size Category	10
	• Figure 3. Number of Systems by Source Type	11
	• Figure 4. Population Served by Source Type	12
	Summary of Violations	13
	• Definitions	13
	 Figure 5. Summary of Violations, MCL and MCL Significant 	16
	Monitoring/Reporting	
	 Figure 6A. Summary of Violations, RTCR 	19
	MCL, MR and Treatment Technique (TT)	
	 Figure 6B. Summary of Violations, Surface Water 	
	Treatment/IESWTR/LT2ESWTR and Lead and Copper Treatment	19
	Technique (TT) and Significant TT Monitoring/Reporting	
	• Figure 6C. Summary of Violations, Ground Water Rule Treatment	
	Technique (TT) and Significant TT Monitoring /Reporting	20
	• Figure 6D. Summary of Violations, Disinfectants,	20
	Disinfection/Byproducts MCL, MRDL, Treatment	
	Technique, & Significant Monitoring/Reporting	
	 Violations Summary by Violation Type and PWS Type and Size Figure 7. Pennsylvania – Summary of Violations, MCL, MRDL, 	21
	 Figure 7. Pennsylvania – Summary of Violations, MCL, MRDL, Treatment Technique, PN and Significant Monitoring/Reporting 	$\angle 1$
	(Totals)	
	(I Utato)	

Pennsylvania Public Water System Compliance Report – 2016

1.5 y 1 v	unu i uo	ne water bystem compnance report 2010	
٠	Violat	ions Summary by Violation Type and PWS Type and Size	22
	0	Figure 8. CWS Total Coliform & Revised Total Coliform Violations	22
	0	Figure 9. CWS Chemical & Radiological Violations	22
	0	Figure 10. CWS Filter Rule Violations	23
	0	Figure 11. CWS Lead & Copper Violations	23
	0	Figure 12. CWS Ground Water Rule Violations	24
	0	Figure 13. CWS Disinfectants/Byproducts Violations	25
	0	Figure 14. Consumer Confidence Reports Violations	26
	0	Figure 15. Nontransient Noncommunity Violations	27
	0	Figure 16. Transient Noncommunity Violations	28
	0	Figure 17. BVRB Violations	29
•	Comp	liance Rates	30
	0	Figure 18. CWS Monitoring/Reporting	30
	0	Figure 19. CWS Maximum Contaminant Levels	31
	0	Figure 20. CWS Treatment Technique	32
	0	Figure 21. CWS Maximum Residual Disinfectant Levels	33
	0	Figure 22. Nontransient Noncommunity Systems	34
	0	Figure 23. Transient Noncommunity Systems	35
	0	Figure 24. BVRB Water Systems	36
	0	Figure 25. All Public Water Systems	37
			_
Di	scussio	n and Conclusion	38
	0	Figure 26. Compliance Trends –Percent of All Public Water Systems	38

	In Compliance	
0	Figure 27. Compliance Trends – Percent of Population Served By	39
	Community Water Systems In Compliance	
nere	e To Go For Additional Information	40

• Where To Go For Additional Information

3.

Appendix A:	Public Water Systems with MCL, MRDL and/or Treatment	A-1
Technique-Vie	plations	

Pennsylvania Compliance Report for 2016 Public Water System

Introduction to Pennsylvania's Safe Drinking Water Program

Section 1414(C)(3)(A)(i) of the amended federal Safe Drinking Water Act (SDWA) requires States with primacy to prepare and submit to the U.S. Environmental Protection Agency (EPA) an annual report on public water system violations. This report fulfills that requirement by providing a summary of the incidence of Pennsylvania public water system (PWS) maximum contaminant level (MCL), maximum residual disinfectant level (MRDL), significant monitoring/reporting (M/R), treatment technique (TT), consumer confidence report rule (CCR), and public notification (PN) violations for the calendar year 2016. The level of compliance and efforts being undertaken to provide safe drinking water to the residents and travelers of Pennsylvania are also highlighted. The full report is available on the Department of Environmental Protection (DEP) web site and in hard copy. See the last page of this report for details on how to obtain additional information.

Public Water System Definitions

1

Bottled Water System: A PWS which provides water for bottling in sealed bottles or other sealed containers.

Bulk Water Hauling System: A PWS which provides water piped into a carrier vehicle and withdrawn by a similar means into the user's storage facility or vessel.

BVRB Water System: A Bottled, Vended, Retail or Bulk Public Water System

Community Water System (CWS): A PWS that provides water to the same population year-round. Examples are municipal systems, authorities, and mobile home parks or residential developments with their own water supplies.

- Large CWS Serves greater than 50,000 people.
- Medium CWS Serves 3,301 50,000 people.
- Small CWS Serves 3,300 or fewer people.

Consecutive Water System: A public water system which obtains all of its water from another public water system and resells the water to a person, provides treatment to meet a primary MCL or provides drinking water to an interstate carrier. The term does not include bottled water and bulk water systems.

Nontransient Noncommunity Water System (NTNCWS): A PWS that is not a CWS, but that regularly serves at least 25 of the same people at least six months of the year. Examples include schools, factories, and hospitals that have their own water supplies.

Pennsylvania Public Water System Compliance Report - 2016

Public Water System (PWS): A system that provides piped water for human consumption to at least 15 service connections or serves an average of at least 25 people for at least 60 days each year. PWSs can be community, nontransient noncommunity, or transient noncommunity systems.

Retail Water Facility: A PWS which provides water for bottling without the use of a water vending machine by dispensing unit servings of water in containers whether or not the containers are provided by the customers.

Transient Noncommunity Water System (TNCWS): A system that caters to transitory customers in non-residential areas such as campgrounds, motels, and restaurants having their own water supplies.

Vended Water System: A PWS which provides water for bottling through the use of one or more water vending machines.

Background

Under the authority of the 1974 Safe Drinking Water Act (SDWA), the EPA established the Public Water System Supervision (PWSS) Program. With the 1986 Amendments to the SDWA, EPA set national limits on contaminant levels in drinking water to ensure that the water is safe for human consumption. These limits are known as MCLs. For some regulations, EPA established treatment techniques in lieu of an MCL to control unacceptable levels of contaminants in drinking water. The Agency's regulations also establish how often public water systems monitor their water for contaminants and report the monitoring results to the states or EPA. Generally, the larger the population served by a water system, the more frequent the monitoring and reporting requirements. In addition, EPA requires some/certain PWSs to monitor for unregulated contaminants to provide data for future regulatory development. Finally, EPA requires public water systems to notify the public when they have violated these regulations. The 1996 amendments to the SDWA require public notification to include a clear and understandable explanation of the nature of the violation, its potential adverse health effects; steps that the public water system is undertaking to correct the violation and the possibility of alternative water supplies during the violation.

Drinking water first came under regulation in Pennsylvania in 1905 with the passage of the Public Water Supply Law. The 1905 law was passed in response to widespread disease outbreaks that had been attributed to microbiological contamination of public water supplies. Approximately 1,200 systems were regulated under the law for about 20 contaminants for which the U.S. Public Health Service had established drinking water standards. Public water supplies were regulated under the 1905 law for almost 80 years when a new wave of waterborne disease outbreaks necessitated the establishment of better authorities to protect public health.

The SDWA allows states and territories to seek EPA approval (primacy) to administer their own PWSS programs. The Pennsylvania Safe Drinking Water Act was signed into law in 1984 after several communities experienced waterborne disease outbreaks caused by the presence of Giardia in their drinking water. In the following year Pennsylvania was awarded primacy under the SDWA. The DEP's Bureau of Safe Drinking Water administers the PWSS program. Under the 1905 Public Water Supply Law, Pennsylvania led the nation in waterborne disease outbreaks, averaging eight to ten per year. Today, DEP regulates nearly 8,500 public water systems serving over ten million people. Through improved water quality regulation under the 1984 Act, waterborne disease outbreaks are now a very rare occurrence in Pennsylvania's public water systems.

In addition to this report, DEP prepares a separate semi-annual report on the financial, technical and educational assistance programs for Pennsylvania's water systems. These reporting requirements are part of DEP's work plan obligations under the set-aside grant for the drinking water program.

Sources of Drinking Water Contamination

Contaminants may enter drinking water before, during, or after treatment. The majority of PWSs treat their water, as necessary, to ensure that their customers receive water that is safe to drink. Some sources of drinking water contaminants are as follows:

Before Treatment

- Bacteria, viruses and protozoa from human or animal sources
- Turbidity in water caused by suspended matter such as clay, silt, and microscopic organisms
- Inadequately treated wastewater, sanitary sewer overflows, and leaking sewer lines, malfunctioning septic systems
- Defective storage tanks
- Leaking hazardous landfills, ponds, and pits

- Pesticides, fertilizers, and other agricultural run-off
- Run-off from oil-slicked or salt-treated highways
- Underground injection of hazardous wastes
- Underground storage tanks
- Naturally-occurring metals such as arsenic and cadmium
- Decay products of naturally-occurring radionuclides such as radon, radium, and uranium
- Industrial chemicals such as solvents

During Treatment

- Treatment malfunction or chemical overfeed
- By-products of disinfectants such as trihalomethanes and haloacetic acids

After Treatment

- Lead, copper, asbestos, and other materials from corroding pipes
- Microbes and sediment entering through leaking pipes, joints and valves, or water line breaks
- Improper connections with other systems or cross-connections with non-potable water that allow contaminants to enter drinking water pipes
- Permeation of contaminants through certain pipe materials
- Microbes and other contaminants entering through or accumulating within inadequately operated or maintained storage tanks
- Disinfection byproducts, depleted disinfectant residuals, microbial re-growth, biofilm growth, or nitrification from inadequate operation or maintenance of distribution systems

Improved Public Health Protection

The reduction in waterborne disease outbreaks in Pennsylvania over the last 28 years is due in part to Pennsylvania's filtration requirements. On March 25, 1989, when the Commonwealth of Pennsylvania adopted the filtration regulations, 231 public water systems were using unfiltered surface water sources. These systems ultimately filtered or abandoned the sources. Filtration plants have been constructed for nearly all of the state's unfiltered surface water sources. Currently, only 10 unfiltered surface and groundwater under the direct influence of surface water (GUDI) systems remain, the number of surface and GUDI filtration plants in Pennsylvania is now 343. Pennsylvanians benefit from the improved public health protection provided by these filtration plants. The Surface Water Treatment Rule has been revised several

Pennsylvania Public Water System Compliance Report - 2016

times to increase public health protection. Most recently the Long-Term 2 Enhanced Surface Water Treatment Rule (LT2ESWTR) is being implemented to increase the public's protection from diseases associated with cryptosporidium and other disease causing microorganisms in drinking water.

To assure that Pennsylvania's filtration plants maximize public health protection for their customers, DEP initiated the Filter Plant Performance Evaluation Program in 1988. DEP is also helping to prevent waterborne diseases through the Partnership for Safe Water Program and the Area Wide Optimization Program. These programs are a cooperative effort between DEP and plant personnel to assure workers optimize the removal of disease-causing organisms at their facilities.

In addition to these special efforts to improve the microbiological safety of drinking water, DEP currently regulates 97 primary contaminants and 15 secondary contaminants – an increase from about 20 in 1984. Current regulations are set for 16 inorganic contaminants, 5 radionuclides, turbidity, 8 microbial contaminants or indicator organisms, 3 disinfectants, 11 disinfection byproducts and 53 organic contaminants. Primary maximum contaminant levels (MCLs) have been set for 87 contaminants, secondary MCLs have been set for 15 contaminants and 10 contaminants have treatment technique requirements. See Chapter 2 for additional information.

Waterborne Disease Outbreaks

The Pennsylvania DEP has the responsibility of assuring that the drinking water industry delivers a safe and reliable supply of water to consumers through efficiently and effectively operated facilities. Water systems that derive some or all of their drinking water from surface water sources (including GUDI) serve over 9 million Pennsylvanians as well as millions of visitors to the state. Pennsylvania has a tremendous interest in the potential for waterborne diseases related to public water supplies. Between 1971 and 1980, Pennsylvania reported 20 percent of all waterborne outbreaks in the United States – more than any other state in the nation. These outbreaks had widespread health implications and cost families, businesses, and local/state governments millions of dollars. Decades ago the more significant outbreaks took place among communities that were served unfiltered surface or GUDI source water. Coinciding with the adoption of Pennsylvania's mandatory surface water filtration regulation, the number of reported waterborne diseases outbreaks started to trend on a steep decline. See Figure 1. According to the Pennsylvania Department of Health, no waterborne disease outbreaks related to public drinking water supplies were reported in Pennsylvania during the period of 2007 through 2009.

Since 2010 we have noticed a new trend in reported outbreaks. CDC's outbreak reporting system known as NORS (National Outbreak Reporting System) was launched in 2009 as a web-based platform into which health departments enter outbreak information. Through NORS, CDC collects reports of enteric disease outbreaks caused by bacterial, viral, parasitic, chemical, toxin, and unknown agents, as well as waterborne outbreaks of non-enteric disease. This transition into electronic disease reporting of waterborne outbreaks took place 2009/2010. That is not to say that outbreaks of waterborne illness did not occur prior to this or were not documented, but this has certainly increased recognition and detailed reporting of waterborne outbreaks when they occur in the state. Since 2010, one (1) documented cryptosporidiosis outbreak, and seventeen (23) documented legionella pneumophila outbreaks have occurred in the Commonwealth. Since the transition to NORS, reports of legionella pneumophila outbreaks have become a regular occurrence nearly every single year.

During 2016 there were 5 outbreaks reported that were related to public water supplies. Not all outbreaks are recognized, investigated, and then reported to federal agencies. The Pennsylvania Department of Health provides DEP with current information on waterborne disease outbreaks. The sensitivity of the disease surveillance system is affected by the following factors: the size of the outbreak; severity of disease caused by

Pennsylvania Public Water System Compliance Report - 2016

the outbreak; public awareness of the outbreak; routine laboratory testing for organisms; requirements for reporting cases of diseases; and resources available to the local health departments for surveillance and investigation of probable outbreaks. Thus, the surveillance system probably underreports the true number of outbreaks due to these factors. With the help of local public health agencies, DEP and the Pennsylvania Department of Health are continuing to improve the state's disease detection, investigation and reporting system. Additional details regarding the 2016 public water supply outbreaks are shown below:

Outbreak #1

Pathogen/Organism: Legionella pneumophila Number of Cases: 6 Number of Hospitalizations: 5 Number of Deaths: 1 Location/Address of Outbreak: Long term care facility

Outbreak #2

Pathogen/Organism: Legionella pneumophila Number of Cases: 4 Number of Hospitalizations: 4 Number of Deaths: 0 Location/Address of Outbreak: School

Outbreak #3

Pathogen/Organism: Legionella pneumophila Number of Cases: 6 Number of Hospitalizations: 0 Number of Deaths: 0 Location/Address of Outbreak: Hotel

Outbreak #4

Pathogen/Organism: Legionella pneumophila Number of Cases: 3 Number of Hospitalizations: 2 Number of Deaths: 0 Location/Address of Outbreak: Hospital

Outbreak #5

Pathogen/Organism: Legionella pneumophila Number of Cases: 3 Number of Hospitalizations: 3 Number of Deaths: 1 Location/Address of Outbreak: Hospital

The following graph shows the occurrence of waterborne disease outbreaks in Pennsylvania that were caused by viruses, bacteria and protozoa—the three main culprits in disease outbreaks. The graph reveals an increasing trend during recent years which is largely the result of increased reporting of legionella pneumophila outbreaks. Although legionella pneumophila outbreaks likely occurred prior to 2010, public water supplies were not reported as being the probable source. Other factors contributing to the recent increase in cases might include a true increase in disease transmission, greater use of diagnostic testing, and/or increased reporting. Waterborne disease outbreaks related to non-potable sources such as swimming and bathing facilities are not included in this graph.

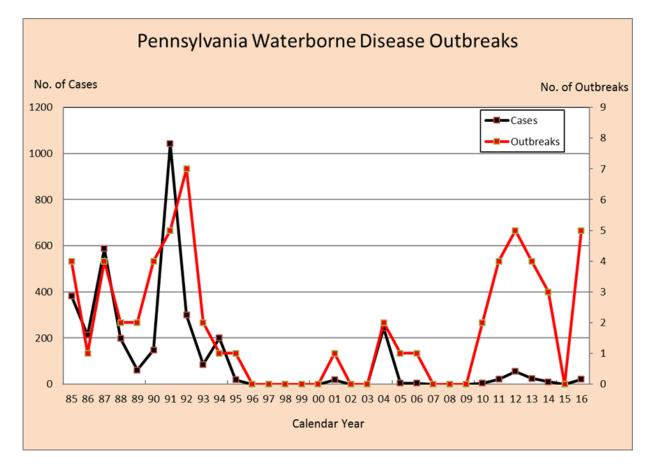


Figure 1.

Reducing Lead In Drinking Water

Water coolers and home plumbing have long been identified as sources of lead in drinking water. Under the Lead and Copper Rule, DEP is working with water systems to reduce lead levels that may be caused by the distribution system and household plumbing fixtures by requiring treatment to address the corrosiveness of the water.

Additionally, DEP has been implementing a surveillance program under the Pennsylvania Plumbing System Lead Ban and Notification Act (Lead Ban Act) since 1991. Under this legislative initiative, materials not meeting the definition of "lead-free" are banned from sale or use in all plumbing systems in Pennsylvania. Additionally, the Act prohibits the sale or use of 50/50 or 85/15 tin-lead acid core or solid wire solders or any leaded solder that does not contain a warning statement on the label and restricts the use of all other leaded solders to non-plumbing uses.

Lead Ban surveillance activities have been done throughout the Commonwealth by summer interns for nearly 20 years. The annual surveillance conducted by an intern is the most effective method of educating the business community about the requirements of the Lead Ban Act. These surveillance activities include locating hardware stores, home centers, and other retail facilities in which solder is sold and educating these facilities (as well as solder wholesalers and manufacturers) of the provisions of the Lead Ban Act. In recent years, surveillance activities have been expanded to include electronics, craft and auto parts stores that sell solder. There has been a significant reduction of the availability of banned solder (and in the number of

Pennsylvania Public Water System Compliance Report – 2016

facilities out of compliance) as a result of this effort because the majority of stores in violation of the Act are first time offenders.

Details of the 2016 Lead Ban Surveillance Project include:

- 486 stores were surveyed; of these, 356 sell solder.
- 210 of the 356 stores (59%) sell *only* lead-free solder;
- 17 stores (4.8%) were in violation of the PA Lead Ban Act;
- 11 were selling banned solder; and
- 6 were selling restricted solder in the plumbing section.

To view the 2016 Lead Ban Surveillance Project report, click on the link below:

http://files.dep.state.pa.us/Water/DrinkingWater/Lead/2016%20Lead%20Ban%20Report.pdf

Monitoring/Reporting Requirements

All public water systems are required to supply drinking water that complies with the primary and secondary MCLs. However, monitoring and reporting (M/R) requirements are specific to each system type. All public water systems, at a minimum, conduct routine monitoring for total coliform bacteria, nitrate and nitrite, and if using a surface water source, conduct monitoring for other microbiological contaminants. In addition, CWSs and NTNCWSs conduct routine monitoring for other chemicals and radiological contaminants. DEP may require any public water system to conduct additional monitoring if DEP has reason to believe that the public water system is not in compliance with the MCLs, MRDLs, or treatment technique requirements.

In addition to MCL, MRDL, and TT violations, this Annual Compliance Report summarizes the number of *significant* M/R violations that occurred during the report year. For this report, significant M/R violations are generally defined as having taken no samples or no results were submitted during a compliance period for a particular contaminant. For the Surface Water Treatment Rule, a significant M/R violation occurs when fewer than 90% of the required samples are taken or no results are reported during a reporting interval.

Variances and Exemptions

Variances and exemptions to specific requirements under the Safe Drinking Water Act may be granted under certain circumstances. Occasionally, a public water system cannot meet the MCL due to the characteristics of the raw water sources, and no alternate sources are reasonably available. In such cases, a primacy state can grant the public water system a variance from the applicable primary drinking water regulation upon finding that the system has installed and is using the best available technology, treatment techniques, or other means which the EPA Administrator finds are available (cost is not a consideration in Pennsylvania). The state must find that the variance will not result in an unreasonable risk to health, and shall prescribe at the time the variance is granted a schedule in accordance with which the public water system must come into compliance with the MCL. In 2016, DEP received no new applications for a variance or exemption. There were no variances or exemptions in effect for any Pennsylvania public water systems during the 2016 report period.

Consumer Confidence Reports

To ensure that customers are aware of the quality of the drinking water supplied to them, community water systems are required to prepare an annual Consumer Confidence Report (CCR). The CCR covering calendar year 2015 was due by July 1, 2016. Details about CCR violations may be found in Figure 14 of this report. DEP continues to work with water suppliers to improve the timeliness and quality of CCRs.

Public Notification

Public water systems are required to issue public notification (PN) to their consumers in response to a violation of an MCL, MRDL or TT requirement; for monitoring/reporting violations; and for other emergency situations. Public notices must contain minimum elements, including a description of the violation, actions consumers should take, and when the supplier expects to return to compliance. A system can incur a PN violation for failure to issue a complete notice that is delivered on time and in a manner appropriate to the violation/situation. In 2016, there were 2752 PN violations. Charts and tables in following sections of this report show the PN violation count by the rule violated.

Regulation Development

DEP continues to provide training, outreach and compliance assistance for the Stage 2 Disinfectants and Disinfection Byproducts Rule (DBPR), Long Term 2 Enhanced Surface Water Treatment Rule (LT2ESWTR), Groundwater Rule (GWR), and Lead and Copper Short Term Revisions Rule (LCRSTR) regulations, and the Revised Total Coliform Rule., In October 2016, DEP finalized revisions to incorporate the federal Revised Total Coliform Rule (RTCR) into Pennsylvania's regulations. In 2016, DEP continued the efforts to roll-out implementation of these new rules.

The fourth Unregulated Contaminant Monitoring Rule (UCMR4) is a direct federal implementation rule that establishes a monitoring program to gather occurrence data on unregulated contaminants. UCMR4 was published in the Federal Register on December 20, 2016 and requires assessment monitoring for a list of 10 cyanotoxins and a list of 20 other contaminants including metals, pesticides, alcohols, semivolatile chemicals and brominated haloacetic acids. Public water systems will conduct monitoring provides a basis for future regulatory actions to protect public health. In Pennsylvania, a total of 221 public water systems will participate in UCMR4 monitoring. 125 surface water systems serving more than 10,000 persons will monitor for cyanotoxins. 15 surface water systems serving less than 10,000 persons will also monitor for cyanotoxins. 15 surface water systems serving less than 10,000 persons and a total of 40 groundwater systems will monitor for the list of 20 additional contaminants.

2. Public Water System Profile and Compliance Summary

The following pages display some fundamental Pennsylvania public water system statistics, a table of the incidence of MCL, MRDL, TT, and significant monitoring violations, and graphics to illustrate the general picture of public water system compliance in Pennsylvania in 2016.

Data in the federal Safe Drinking Water Information System (SDWIS) may differ from the information in this report. The 2016 report data originates in the Pennsylvania Drinking Water Information System (PADWIS) from a snapshot dated June 23, 2017, DEP transmits the violation data from PADWIS to SDWIS several times a year. As a result, PADWIS and SDWIS may not match if the data extracts occurred on different dates. DEP is confident in the accuracy of the following fundamental statistics; the incidence of MCL, MRDL, TT, and significant monitoring violations; and the general picture of public water system compliance in Pennsylvania.

General Statistics

- Total Population of Pennsylvania: 12,784,227
- Percent of Population Served by Individual Wells: 11%
- Percent of Population Served by Community Water Systems: 89%
- 95 of 104 drainage basins in Pennsylvania are used as sources for public water systems. Major river basins include the Delaware, Susquehanna, Potomac and Ohio.
- 478 ground water basins are located in Pennsylvania.
- 80% of the population was covered by source water protection programs
- 97% of all CWS ground water sources have had a Surface Water Identification Protocol (SWIP) evaluation.*
- 6 confirmed waterborne disease outbreaks occurred during 2016.
- 1,665 full inspections (sanitary surveys) were performed.
- 99.95% of the population served by CWSs with surface-water sources or ground water under the direct influence of surface water receives filtered water.*
- 79% (based on 149 out of 188) of WebOAS users (filter plants) met the annual CFE treatment technique of <0.10 NTU in 95% of daily maximum turbidity samples.
- 67 filter plants were evaluated during CY 2016
- 100% of all PWSs in PA were ranked and scored based on their system capability
- 91.4 % of the population served by CWSs is protected by optimized corrosion control.*
- 86.6% of all children at day-care and school facilities that have their own water supply are protected by optimized corrosion control treatment.*
- Over 99.25% of the population served by CWSs is protected from nitrate/nitrite.*
- Over 96.3% of the population of CWSs is protected from carcinogenic contaminants.*

* Statistics compiled in June 2017

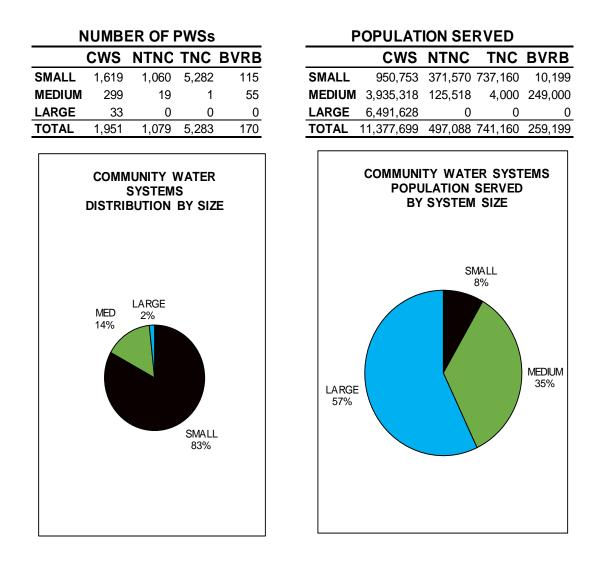
Compliance Action Summary

Action	Number
Compliance Notices and NOVs	10,389
Consent & Administrative Orders	145
Consent Assessments	26
Boil Water Advisories (Community Systems)	38
Boil Water Advisories (Noncommunity Systems)	51
Civil Penalties Collected	\$162,288
his year, compliance actions in the table above are count	ad only once for ea

This year, compliance actions in the table above are counted only once for each contaminant group for a public water system on a given date.

PWS Profile

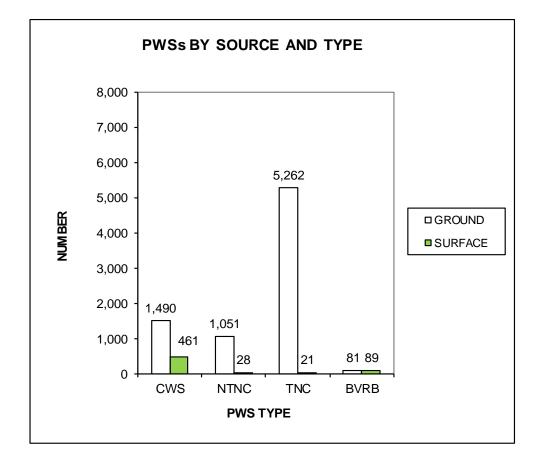
Figure 2. Number of Pennsylvania Systems and Population Served by Size Category



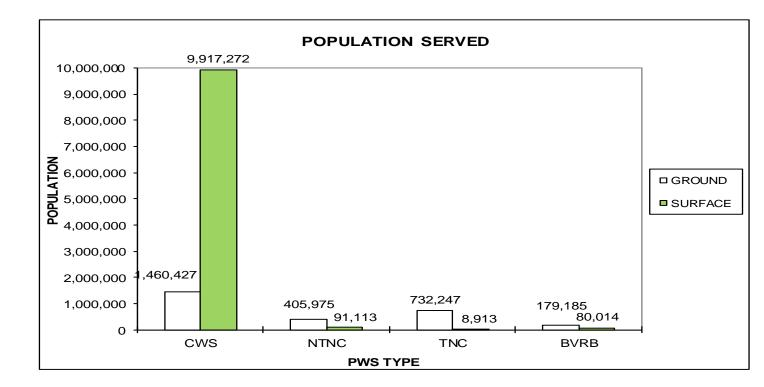
*As part of CWS preparation for the Revised Total Coliform Rule some water systems re-evaluated their population served to better represent users of their water system to include nontransient users.

Figure 3. PWSs by Source and System Type

	PWSs BY SOURCE AND SYSTEM TYPE											
	CWS		NTNC		TNC		BVRB		TOTAL			
	NUMBER	PERCENT	NUMBER	PERCENT	NUMBER	PERCENT	NUMBER	PERCENT	NUMBER	PERCENT		
GROUND	1,490	76.4%	1,051	97.4%	5,262	99.6%	81	47.6%	7,884	92.9%		
SURFACE	461	23.6%	28	2.6%	21	0.4%	89	52.4%	599	7.1%		
TOTAL	1,951	100.0%	1,079	100.0%	5,283	100.0%	170	100.0%	8,483	100.0%		



	POPULATION SERVED BY SOURCE AND SYSTEM TYPE											
	CWS		NTNC		TNC		BVRB		TOTAL			
	POPL		POPL		POPL		POPL		POPL			
	SERVED	%	SERVED	%	SERVED	%	SERVED	%	SERVED	%		
GROUND	1,460,427	12.8%	405,975	81.7%	732,247	98.8%	179,185	69.1%	2,777,834	21.6%		
SURFACE	9,917,272	87.2%	91,113	18.3%	8,913	1.2%	80,014	30.9%	10,097,312	78.4%		
TOTAL	11,377,699	100.0%	497,088	100.0%	741,160	100.0%	259,199	100.0%	12,875,146	100.0%		



Summary of Violations

Definitions The following definitions apply to the Summary of Violations table.

Consumer Confidence Reports (CCR): Community water systems must prepare annual water quality reports (CCRs or drinking water quality reports) for their customers. The first reports were due by October 1999. Subsequent reports are due each year by July 1. The reports tell where drinking water comes from, what's in it, and how consumers can help protect it. Violations associated with CCRs are for late or missing reports, incomplete reports and missing certification forms. [40 CFR 141.151]

Filtered Systems: Water systems that have installed filtration treatment [40 CFR 141, Subpart H].

Pennsylvania Public Water System Compliance Report – 2016

Ground Water Rule (GWR): The GWR provides increased protection against microbial pathogens, specifically viral and bacterial pathogens, in public water systems that use ground water sources. The goal of the GWR is to identify and target ground water systems that are susceptible to fecal contamination because such contamination is the likely source of viral and bacterial pathogens in drinking water supplies. [40 CFR 141.400]

Inorganic Contaminants: Non-carbon-based compounds such as metals, nitrates, and asbestos. These contaminants are naturally-occurring in some water, but can get into water through farming, chemical manufacturing, and other human activities. EPA has established MCLs for 16 inorganic contaminants [40 CFR 141.62].

Lead and Copper Rule (LCR): This rule established national limits on lead and copper in drinking water [40 CFR 141.80-91]. Lead and copper corrosion pose various health risks when ingested at any level, and can enter drinking water from household pipes and plumbing fixtures. Pennsylvania reports violations of the LCR in the following six categories:

Consumer Tap Notice: A violation for a system's failure to issue a notice about the results to each consumer whose tap is sampled for compliance monitoring.

Initial lead and copper tap M/R: A violation where a system did not meet initial lead and copper testing requirements, or failed to report the results of those tests to the State.

Follow-up or routine lead and copper tap M/R: A violation where a system did not meet follow-up or routine lead and copper tap testing requirements, or failed to report the results.

Treatment installation: Violations for a failure to install optimal corrosion control treatment system or source water treatment system which would reduce lead and copper levels in water at the tap. [One number is to be reported for the sum of violations in both categories].

Lead service line replacement: A violation for a system's failure to replace lead service lines on the schedule required by the regulation.

Public education: A violation where a system that exceeded the lead action level did not provide required public education about reducing or avoiding lead intake from water.

Maximum Contaminant Level (MCL): The highest amount of a contaminant that EPA allows in drinking water. MCLs ensure that drinking water does not pose either a short-term or long-term health risk. MCLs are defined in milligrams per liter (parts per million) unless otherwise specified.

Maximum Residual Disinfectant Level (MRDL): The maximum permissible level of a disinfectant added for water treatment that may not be exceeded at the consumer's tap without an unacceptable possibility of adverse health effects. MRDLs are defined in milligrams per liter (parts per million) unless otherwise specified.

Monitoring: EPA specifies which water testing methods the water systems must use, and sets schedules for the frequency of testing. A water system that does not follow EPA's schedule or methodology is in violation [40 CFR 141].

States must report monitoring violations that are significant as determined by the EPA Administrator in consultation with the States. For purposes of this report, significant monitoring violations are major violations and they occur when no samples are taken or no results are reported during a compliance period. A major monitoring violation for the surface water treatment rule occurs when at least 10% of the required samples are not taken or results are not reported during the compliance period.

Pennsylvania Public Water System Compliance Report - 2016

Organic Contaminants: Carbon-based compounds, such as industrial solvents and pesticides. These contaminants generally get into water through runoff from cropland or discharge from factories. EPA has set legal limits on 53 organic contaminants that are to be reported [40 CFR 141.61].

Public Notification Rule: The PN Rule establishes criteria under which public water systems must issue notification to all consumes about violations that have occurred. The rule specifies specific content and delivery requirements and deadlines. PN violations occur when the public water system fails to issue a notice, the notice is incomplete or the certification that the notice was delivered is not submitted.

Radionuclides: Radioactive particles which can occur naturally in water or result from human activity. EPA has set legal limits on five radionuclides: gross alpha, radium-226, radium-228, uranium and beta particle/photon radioactivity [40 CFR 141].

Violations for these contaminants are to be reported using the following four categories:

Gross alpha: A running annual average value for alpha radiation above MCL of 15 picocuries/liter. Gross alpha includes radium-226 but excludes radon and uranium.

Combined radium-226 and radium-228: A running annual average value for combined radium from these two isotopes above MCL of 5 pCi/L.

Uranium: A running annual average value for alpha radiation above MCL of 30 ug/L.

Gross beta: A running annual average value for beta particle and photon radioactivity from man-made radionuclides above 4 millirem/year.

Reporting Interval: Annual Compliance Reports are to be submitted to EPA by July 1 for the preceding calendar year.

Stage 1 and Stage 2 Disinfectants/ Disinfection Byproducts Rules (DBPR): The Stage 1 and Stage 2 DBPRs apply to community water systems and non-transient non-community systems that add a chemical disinfectant or oxidant to the drinking water during any part of the treatment process. Violations of the Stage 1 and Stage 2 DBPRs are reported for the following categories: M/R, MCL and MRDL.

Surface Water Treatment Rule (SWTR): The SWTR establishes criteria under which water systems supplied by surface-water sources, or ground-water sources under the direct influence of surface water, must filter and disinfect their water [40 CFR 141, Subpart H]. The rule was amended in 2001 to include the Interim Enhanced SWTR requirements for surface water and GUDI systems serving at least 10,000 people. The rule was further amended in 2002 to include the Long Term 1 Enhanced SWTR requirements for surface water and GUDI systems serving less than 10,000 people. The rule was further amended in 2006 to include the Long Term 2 Enhanced SWTR requirements t to increase the public's protection from diseases associated with cryptosporidium and other disease causing microorganisms in drinking water. Violations of the SWTR (labeled "Filter Rule" in Figures 10, 15, and 16) are to be reported for the following four categories:

Monitoring, routine/repeat (for filtered systems): A violation for a system's failure to carry out required tests, or to report the results of those tests.

Treatment techniques (for filtered systems): A violation for a system's failure to properly treat its water.

Monitoring, routine/repeat (for unfiltered systems): A violation for a system's failure to carry out required water tests, or to report the results of those tests.

Failure to filter (for unfiltered systems): A violation for a system's failure to properly treat its water. Data for this violation code will be supplied to the States by EPA.

Pennsylvania Public Water System Compliance Report – 2016

Total Coliform Rule (TCR) and Revised Total Coliform Rule (RTCR): The TCR establishes regulations for microbiological contaminants in drinking water. These contaminants can cause short-term health problems. If no samples are collected during the one month compliance period, a significant monitoring violation occurs. The TCR was revised and the federal RTCR took effect April 1, 2016. The non-acute MCL violation, major routine and follow-up monitoring violation and sanitary survey violation listed below were in effect through September 24, 2016 (the date the PA RTCR became effective). Systems satisfying RTCR assessment requirements between April 1, 2016 and September 23, 2016 were found to be in compliance with the RTCR and, therefore, TCR violations were then not noted. RTCR treatment technique violations took effect April 1, 2016. States were to report four categories of violations under TCR but starting on April 1, 2016 are to report two categories (acute and treatment technique) under RTCR.

Acute MCL violation: A violation where the system found fecal coliform or *E. coli*, potentially harmful bacteria, in its water, thereby violating the rule. For RTCR, the acute MCL violation is now based only on *E. coli* and not fecal coliform.

Non-acute MCL violation: A violation where the system found total coliform in samples of its water at a frequency or at a level that violates the rule. For systems collecting fewer than 40 samples per month, more than one positive sample for total coliform is a violation. For systems collecting 40 or more samples per month, more than 5% of the samples positive for total coliform is a violation.

Major routine and follow-up monitoring: A violation where a system did not perform any monitoring. [One number is to be reported for the sum of violations in these two categories.]

Sanitary Survey: A major monitoring violation if a system fails to collect 5 routine monthly samples if sanitary survey is not performed.

RTCR Treatment Technique: RTCR added treatment technique requirements. Systems that fail to conduct a Level 1 or Level 2 Assessment within 30 days of triggering, or fail to take corrective action for sanitary defects identified during an assessment incur a treatment technique violation. In addition, RTCR added a treatment technique for seasonal systems. Seasonal systems that fail to complete a start-up procedure including coliform monitoring prior to opening for the season incur a violation.

Treatment Techniques (TT): A water treatment process that EPA requires instead of an MCL for contaminants that laboratories cannot adequately measure. Failure to meet other operational and system requirements under the SWTRs and LCR have also been included in this category of violation for purposes of this report.

Unfiltered Systems: Water systems that do not need to filter their water before disinfecting it because the source is very clean [40 CFR, Subpart H]. Pennsylvania requires all water systems with surface water sources to install filtration.

Violation: A failure to meet any state or federal drinking water regulation.

Pennsylvania—SUMMARY OF VIOLATIONS MCL and Significant Monitoring/Reporting Annual Compliance Report -- January 1, 2016 to December 31, 2016

	MCL (mg/L)	M(Viola	itions	Significant Monitoring/Reporting Violations		
		Number of Violations	Number of Systems With Violations	Number of Violations	Number of Systems With Violations	
ORGANIC CONTAMINANTS						
1,1,1-Trichloroethane	0.2	0	0	171	132	
1,1,2-Trichloroethane	0.005	0	0	171	132	
1,1-Dichloroethylene	0.007	0	0	171	132	
1,2-Dichloroethane	0.005	0	0	171	132	
1,2-Dichloropropane	0.005	0	0	171	132	
1,2 Dibromo-3-Chloropropane	0.0002					
(DBCP)		0	0	294	194	
1,2,4-Trichlorobenzene	0.07	0	0	171	132	
2,3,7,8-TCDD (Dioxin)	3X10 ⁻⁸	0	0	241	162	
2,4,5-TP (Silvex)	0.05	0	0	228	141	
2,4-D	0.07	0	0	225	180	
Alachlor (Lasso)	0.002	0	0	295	239	
Atrazine	0.003	0	0	291	236	
Benzene	0.005	0	0	171	132	
Benzo (A) Pyrene	0.0002	0	0	313	256	
BHC-gamma (Lindane)	0.0002	0	0	280	228	
Carbofuran	0.04	0	0	216	172	
Carbon Tetrachloride	0.005	0	0	170	132	
Chlordane	0.002	0	0	274	223	
cis-1,2-Dichloroethylene	0.07	0	0	171	132	
Dalapon	0.2	0	0	229	182	
Di(2-Ethylhexyl) Adipate	0.4	0	0	304	250	
Di(2-Ethylhexyl) Phthalate	0.006	1	1	338	275	
Dichloromethane (Methylene	0.005					
Chloride)		0	0	171	132	
Dinoseb	0.007	0	0	227	180	
Diquat	0.02	0	0	283	234	
Endothall	0.1	0	0	237	186	
Endrin	0.002	0	0	314	260	
Ethylbenzene	0.7	0	0	173	134	
Ethylene Dibromide (EDB)	0.00005	0	0	240	193	
Glyphosate	0.7	0	0	276	225	
Heptachlor	0.0004	0		284	230	
Heptachlor Epoxide	0.0002	0	0	285	231	

Pennsylvania Public Water System Compli	MCL (mg/L)	M(Viola		Signific Monitoring/I Violati	Reporting
		Number of Violations	Number of Systems With Violations	Number of Violations	Number of Systems With Violations
Hexachlorobenzene (HCB)	0.001	0	0	288	233
Hexachlorocyclopentadiene	0.05	0	0	287	231
Methoxychlor	0.04	0	0	295	242
Monochlorobenzene	0.1				
(Chlorobenzene)		0	0	171	132
o-Dichlorobenzene	0.6	0	0	171	132
Oxamyl (Vydate)	0.2	0	0	216	172
p-Dichlorobenzene	0.075	0	0	171	132
Pentachlorophenol	0.001	0	0	224	132
Picloram	0.5	0	0	224	179
Simazine	0.004	0	0	293	237
Styrene	0.1	0	0	171	132
Tetrachloroethylene	0.005	1	1	172	133
Toluene	1	0	0	171	132
Total Polychlorinated Biphenyls	0.0005				
(PCBS)		0	0	307	232
Toxaphene	0.003	0	0	277	227
trans-1,2-Dichloroethylene	0.1	0	0	172	133
Trichloroethylene	0.005	2	2	174	135
Vinyl Chloride	0.002	0		0	0
Xylenes, Total	10	0	0	171	132
Subtotal		4	4	11459	559
INORGANIC CONTAMINANTS					
Antimony, Total	0.006	3	1	26	23
Arsenic	0.010	9	7	56	45
Asbestos	7	0	0	20	17
Barium	2	3	1	23	20
Beryllium, Total	0.004	0	0	21	18
Cadmium	0.005	0	0	23	19
Chromium	0.1	0	0	21	18
Cyanide	0.2	0	0	26	22
Fluoride	2	1	1	22	18
Mercury	0.002	0	0	23	19
Nickel	0.1	0		21	18
Nitrate	10 (as Nitrogen)	32		689	575
Nitrite	1 (as Nitrogen)	1	1	684	569
Selenium	0.05	0	0	25	22
Thallium, Total	0.002	0	0	26	23

	MCL (mg/L)		CL ations	Significant Monitoring/Reporting Violations		
		Number of Violations	Number of Systems With Violations	Number of Violations	Number of Systems With Violations	
Subtotal		49	39	1706	636	
RADIONUCLIDE CONTAMINANTS						
Radium 226		0	0	138	118	
Radium 228		0	0	141	122	
Combined Radium (-226 & -228)	5 pCi/L	10	3	0	0	
Combined Uranium	30 μg/L	0	0	72	64	
Gross Alpha, Excl. Radon & U	15 pCi/L	12	3	151	134	
Gross Beta & Photo Emitters	4 mrem/yr	0	0	0	0	
38-Strontium-90	8 pCi/L	0	0	0	0	
Tritium	20,000 pCi/L	0	0	0	0	
Subtotal		22	3	502	158	
TOTAL CHEMICAL CONTAMINANTS		75	46	13666	1211	
TOTAL COLIFORM RULE						
MCL, Acute	Present	7	7			
MCL, Monthly	Present	39	36			
Monitoring Routine & Repeat Major				316	275	
Subtotal		46	36	316	275	

Pennsylvania—SUMMARY OF VIOLATIONS Revised Total Coliform Rule MCL, MR and Treatment Techniques (TT) Violations Annual Compliance Report -- April 1, 2016 to December 31, 2016

Revised Total Coliform Rule	MCL Violations		Monitoring Viola	/Reporting tions	Treatment Technique Violations	
	Number of Violations	Number of Systems With Violations	Number of Violations	Number of Systems With Violations	Number of Violations	Number of Systems With Violations
	104	89	2933	1640	622	527

Figure 6B.

Pennsylvania—SUMMARY OF VIOLATIONS Surface Water Treatment/IESWTR/LT2SWTR and Lead and Copper Rules Treatment Techniques (TT) and Significant Monitoring/Reporting Annual Compliance Report -- January 1, 2016 to December 31, 2016

		t Technique ations	Significant Monitoring/Reporting Violations		
	Number of Violations	Number of Systems With Violations	Number of Violations	Number of Systems With Violations	
SURFACE WATER					
TREATMENT					
RULE/IESWTR/LT2SWTR					
Filtered systems			95	28	
Monitoring, routine/repeat	73	18		28	
Treatment techniques	/3	18			
Unfiltered systems			249	102	
Monitoring, routine/repeat	 0	0	249	102	
Treatment techniques	0	0			
Subtotal	73	18	344	108	
LEAD AND COPPER RULE					
Initial lead and copper tap M/R			16	13	
Follow-up or routine lead and			276	272	
copper tap M/R					
Treatment installation/technique	22	22			
Subtotal	22	22	292	285	

Pennsylvania—SUMMARY OF VIOLATIONS Ground Water Rule Treatment Techniques (TT) and Significant Monitoring/Reporting Annual Compliance Report -- January 1, 2016 to December 31, 2016

		Violations Monitoring		ificant g/Reporting ations	
	Number of Violations	Number of Systems With Violations	Number of Violations	Number of Systems With Violations	
GROUNDWATER RULE	270	107	645	260	

Figure 6D.

Pennsylvania—SUMMARY OF VIOLATIONS Disinfectants and Disinfection Byproducts MCL, MRDL, TT and Significant Monitoring/Reporting Annual Compliance Report -- January 1, 2016 to December 31, 2016

	MCL (mg/L)				ng/Reporting	
			Number of Violations	Number of Systems With Violations		Number of Systems With Violations
DISINFECTANTS/ DISINFECTION						
BYPRODUCTS						
CONTAMINANTS						
Bromate	0.01	MCL	0	0	57	31
Chloramine	4.0	TT	0	0	0	0
Chlorine	4.0	TT	0	0	726	409
Chlorine Dioxide	0.8	MCL	0	0	3	1
Chlorite	1.0	MCL	0	0	3	2
Total Alkalinity		TT	0	0	40	25
Total Organic Carbon		TT	16	0	46	33
Haloacetic Acids (Five)	0.06	MCL	53	22	275	261
Trihalomethanes	0.08	MCL	64	24	277	262
Subtotal			133		1,427	684

Pennsylvania—SUMMARY OF VIOLATIONS MCL, MRDL, Treatment Technique, PN, and Significant Monitoring/Reporting Annual Compliance Report -- January 1, 2016 to December 31, 2016

	Number of Violations	Number Of Systems
GRAND TOTAL	29,673	5225

NOTE: Grand totals include 99 consumer confidence reporting violations involving 99 community water systems and 2752 Public Notification violations.

Violations Summary by Violation Type and PWS Type and Size

170

Figure 8.

TOTAL

COMMUNITY WATER SYSTEMS NUMBER OF VALID VIOLATIONS TOTAL COLIFORM AND **REVISED TOTAL COLIFORM RULES** M/R MCL ΡN SMALL 216 3 165 MEDIUM 11 3 5 LARGE 5 0 1

232

7

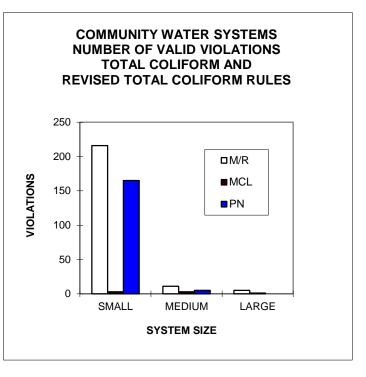
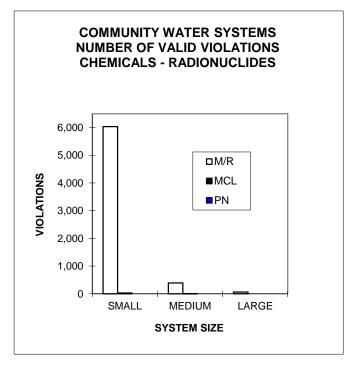


Figure 9.

COMMUNITY WATER SYSTEMS NUMBER OF VALID VIOLATIONS CHEMICALS - RADIONUCLIDES

1	M/R	MCL	PN
SMALL	6,034	31	0
MEDIUM	395	1	0
LARGE	64	0	0
TOTAL	6,493	32	0



COMMUNITY WATER SYSTEMS NUMBER OF VALID VIOLATIONS FILTER RULE

	M/R	TT	PN
SMALL	200	65	15
MEDIUM	63	16	1
LARGE	12	1	0
TOTAL	275	82	16

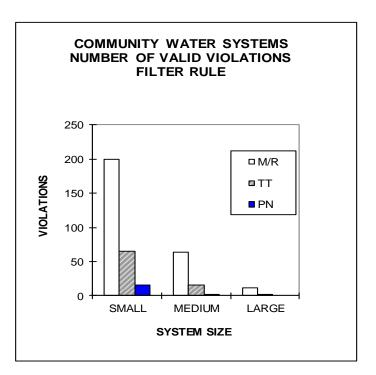


Figure 11.

•

COMMUNITY WATER SYSTEMS NUMBER OF VALID VIOLATIONS LEAD AND COPPER RULE

	M/R	TT	PN
SMALL	138	8	22
MEDIUM	12	1	1
LARGE	0	0	0
TOTAL	150	9	23

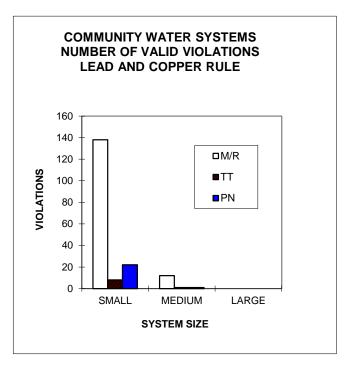


Figure 12.

COMMUNITY WATER SYSTEMS NUMBER OF VALID VIOLATIONS GROUND WATER RULE

	M/R	TT	PN
SMALL	526	226	360
MEDIUM	42	5	2
TOTAL	568	231	362

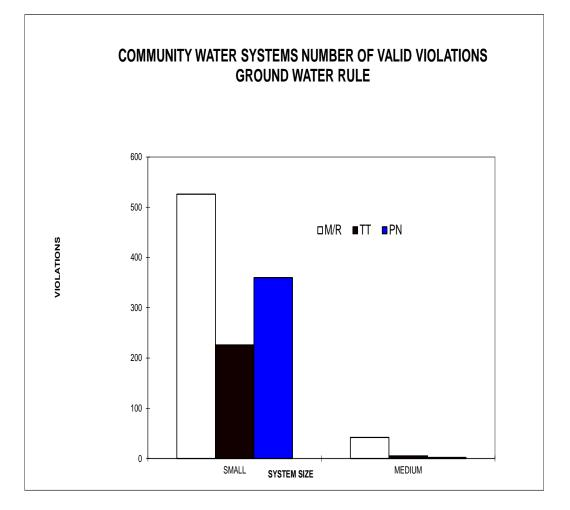


Figure 13.

COMMUNITY WATER SYSTEMS NUMBER OF VALID VIOLATIONS DISINFECTANTS/BYPRODUCTS

	M/R	MCL	MRDL	T/T	PN
SMALL	853	60	0	5	418
MEDIUM	183	58	0	10	79
LARGE	13	1	0	0	0
TOTAL	1,049	119	0	15	497

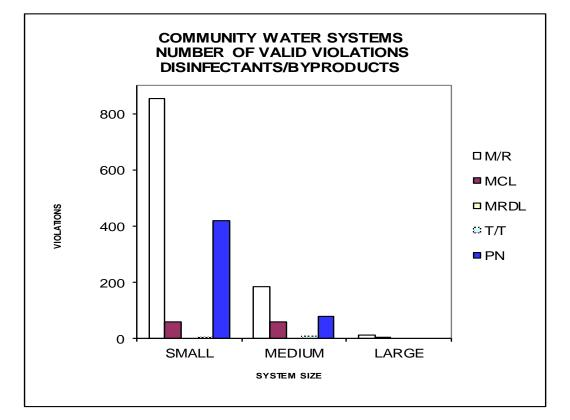
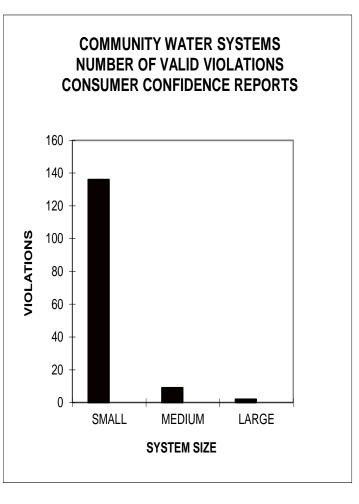


Figure 14.

COMMUNITY WATER SYSTEMS NUMBER OF VALID VIOLATIONS CONSUMER CONFIDENCE REPORTS

	M/R	
SMALL	136	
MEDIUM	9	
LARGE	2	
TOTAL	147	

Violations for missing reports.



	M/R	MCL	MRDL	TT	PN
TCR	204	19	0	26	44
CHEM/RAD	4,561	14	0	0	0
GWR	2	0	0	8	11
FILTER	19	0	0	3	0
LCR	143	0	0	13	13
DBPR	322	4	0	1	60
TOTAL	5,251	37	0	51	128

NONTRANSIENT NONCOMMUNITY WATER SYSTEMS NUMBER OF VALID VIOLATIONS

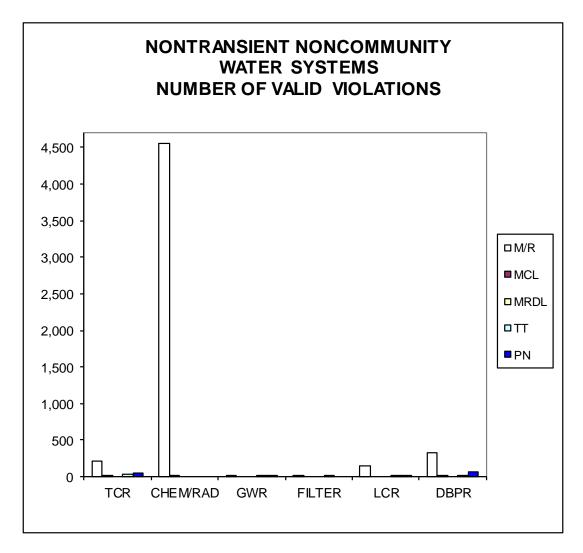


Figure 16.

TRANSIENT NONCOMMUNITY WATER SYSTEMS NUMBER OF VALID VIOLATIONS

	M/R	MCL	MRDL	ТТ	PN
TCR	2,640	123	0	584	976
CHEM/RAD	1,149	29	0	0	0
GWR	75	Ο	0	31	158
FILTER	50	0	0	0	5
LCR	0	0	0	0	0
DBPR	Ο	1	0	0	23
TOTAL	3,914	153	0	615	1,162

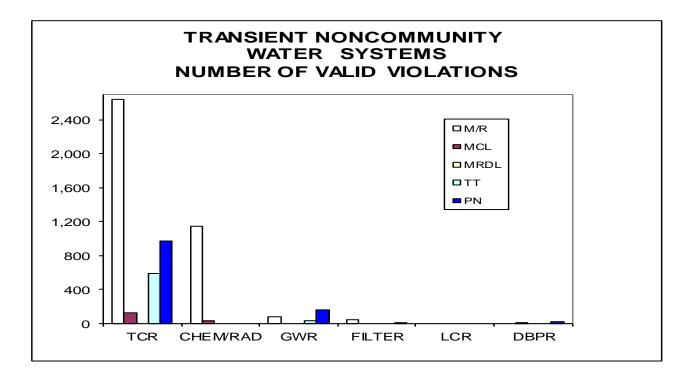
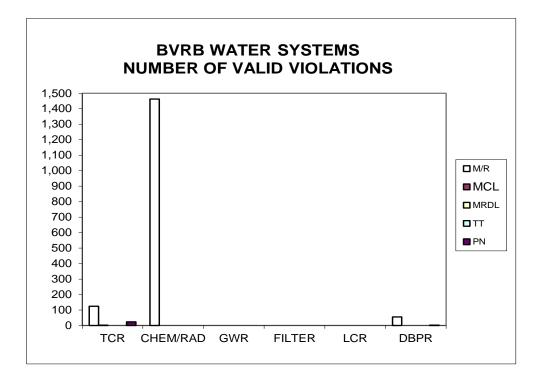


Figure 17.

BOTTLED, VENDED, RETAIL, & BULK (BVRB) WATER SYSTEMS NUMBER OF VALID VIOLATIONS

	M/R	MCL	MRDL	тт	PN
TCR	124	1	0	0	24
CHEM/RAD	1,463	0	0	0	0
GWR	0	0	0	0	0
FILTER	0	0	0	0	0
LCR	0	0	0	0	0
DBPR	56	0	0	0	2
TOTAL	1,643	1	0	0	26



Compliance Rates

A public water system is counted as being in compliance if there were no violations during the year. A public water system is counted as out of compliance if there was any time period within the year when there was an outstanding violation. Being counted as out of compliance does not imply that the violation spanned the entire year.

Figure 18.

COMMUNITY WATER SYSTEMS PERCENT IN COMPLIANCE MONITORING & REPORTING

	SYSTEMS	POPULATION
SMALL	46.9%	53.7%
MEDIUM	56.2%	58.4%
LARGE	63.6%	50.8%

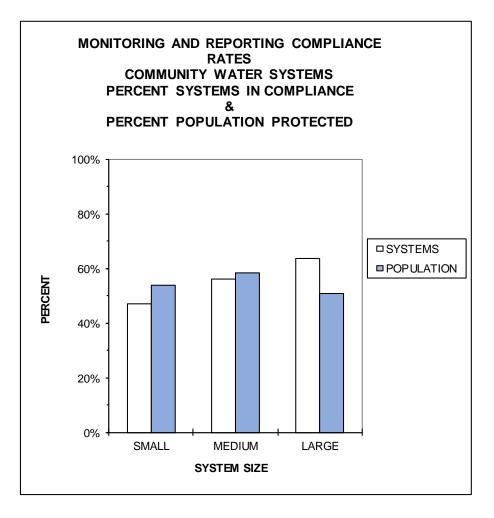
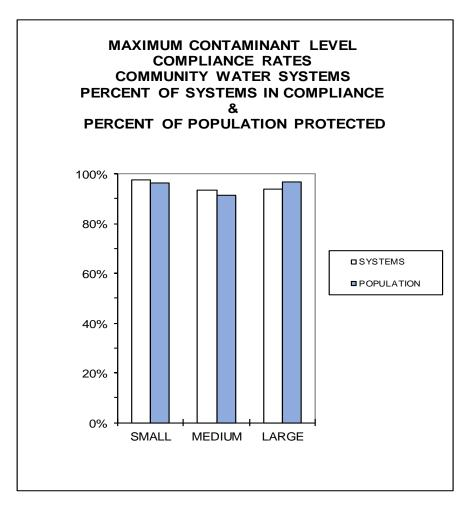


Figure 19.

COMMUNITY WATER SYSTEMS PERCENT IN COMPLIANCE FOR MAXIMUM CONTAMINANT LEVELS

	SYSTEMS	POPULATION
SMALL	97.8%	96.4%
MEDIUM	93.3%	91.6%
LARGE	93.9%	96.8%



COMMUNITY WATER SYSTEMS PERCENT IN COMPLIANCE TREATMENT TECHNIQUES

	SYSTEMS	POPULATION
SMALL	92.6%	94.4%
MEDIUM	94.3%	94.6%
LARGE	97.0%	99.0%

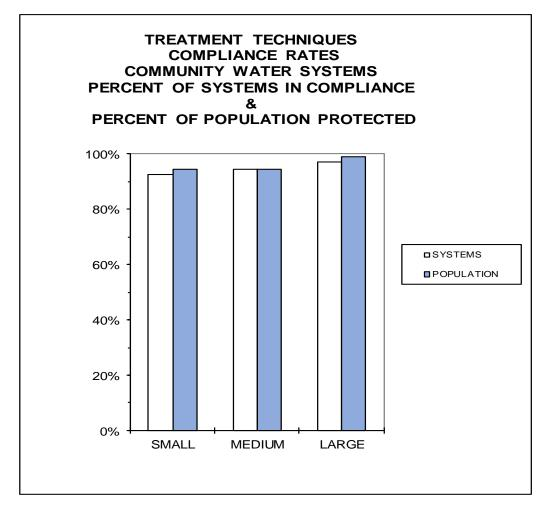
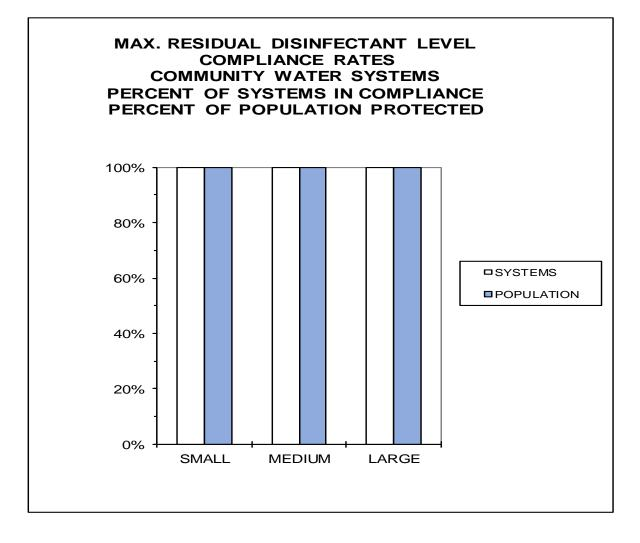


Figure 21.

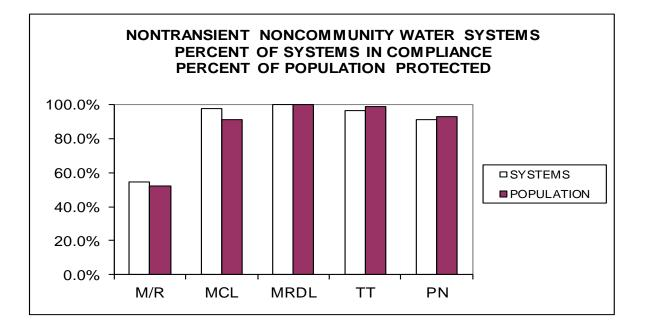
COMMUNITY WATER SYSTEMS PERCENT IN COMPLIANCE MAXIMUM RESIDUAL DISINFECTANT LEVELS

	SYSTEMS	POPULATION
SMALL	100.0%	100.0%
MEDIUM	100.0%	100.0%
LARGE	100.0%	100.0%



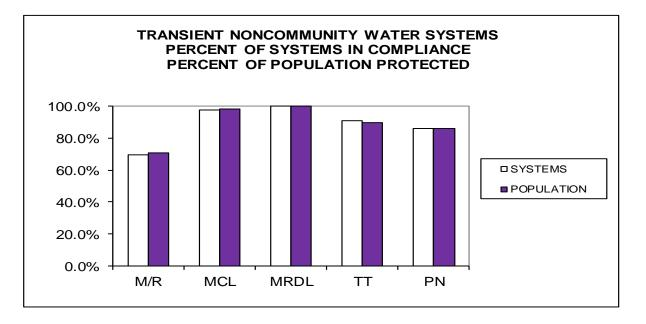
NONTRANSIENT NONCOMMUNITY WATER SYSTEMS PERCENT IN COMPLIANCE

	SYSTEMS	POPULATION
M/R	54.3%	52.3%
MCL	97.8%	91.3%
MRDL	100.0%	100.0%
тт	96.4%	98.5%
PN	91.3%	92.8%



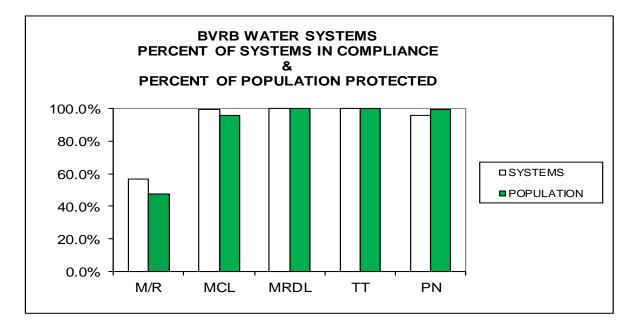
TRANSIENT NONCOMMUNITY WATER SYSTEMS PERCENT IN COMPLIANCE

	SYSTEMS	POPULATION
M/R	69.5%	71.1%
MCL	97.7%	98.1%
MRDL	100.0%	100.0%
тт	90.8%	89.8%
PN	86.1%	86.3%



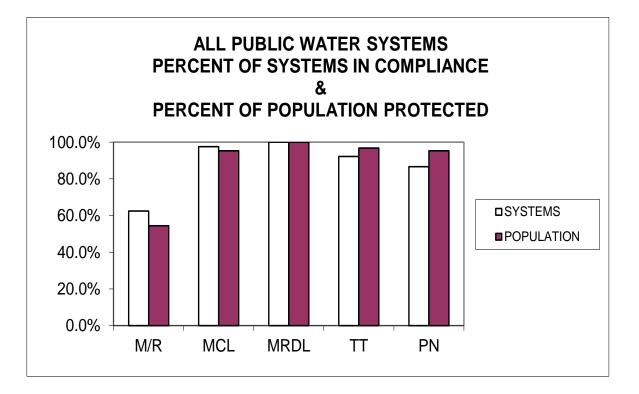
BVRB WATER SYSTEMS PERCENT IN COMPLIANCE

	SYSTEMS	POPULATION
M/R	56.5%	47.6%
MCL	99.4%	95.9%
MRDL	100.0%	100.0%
тт	100.0%	100.0%
PN	95.9%	99.6%



ALL PUBLIC WATER SYSTEMS PERCENT IN COMPLIANCE

	SYSTEMS	POPULATION
M/R	62.5%	54.5%
MCL	97.6%	95.3%
MRDL	100.0%	100.0%
ТТ	92.2%	96.8%
PN	86.7%	95.3%



Pennsylvania Public Water System Compliance Report - 2016

Discussion and Conclusions

3.

Since the Safe Drinking Water Act was reauthorized in 1996, federal and state regulations have undergone a rapid evolution, with 19 new regulations being promulgated. Six of these regulations were promulgated in 2009 and the RTCR was promulgated in 2016. As a result, public health standards have become more protective. However, the cumulative effect of the new regulations has led to a steep learning curve and a severe shortfall in resources, and many water suppliers and state agencies are struggling to keep pace.

In 2016, a large majority of Pennsylvanians received water from public water systems that reported no violations of health-based standards. The trend in compliance rates over the last eleven years indicates a consistently high compliance rate for health-based standards. The compliance rate for meeting all monitoring and reporting requirements was on the rise, following a low of 70% in 2004. However, in 2016, the compliance rate fell again due in part to the new RTCR. In 2016, 63% of all public water systems were in compliance with monitoring and reporting requirements, and over 97.6% of all public water systems were in compliance with the health-based standards. Refer to Figure 26 and 27 for more details about compliance trends.

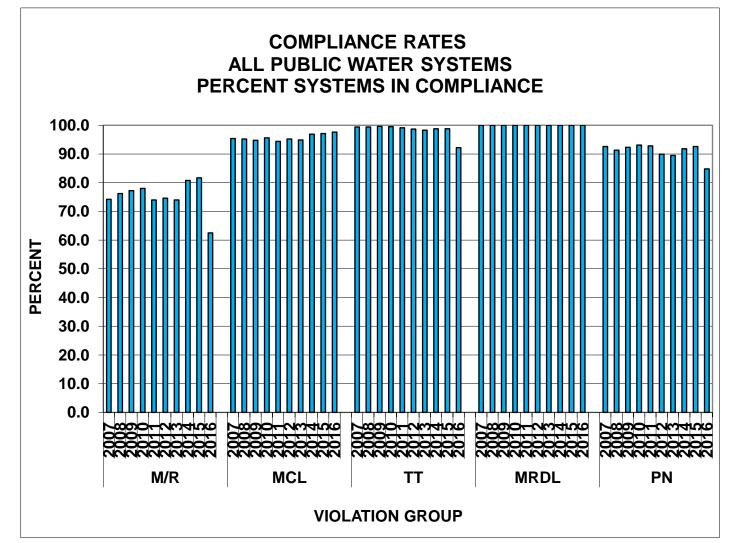
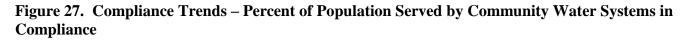
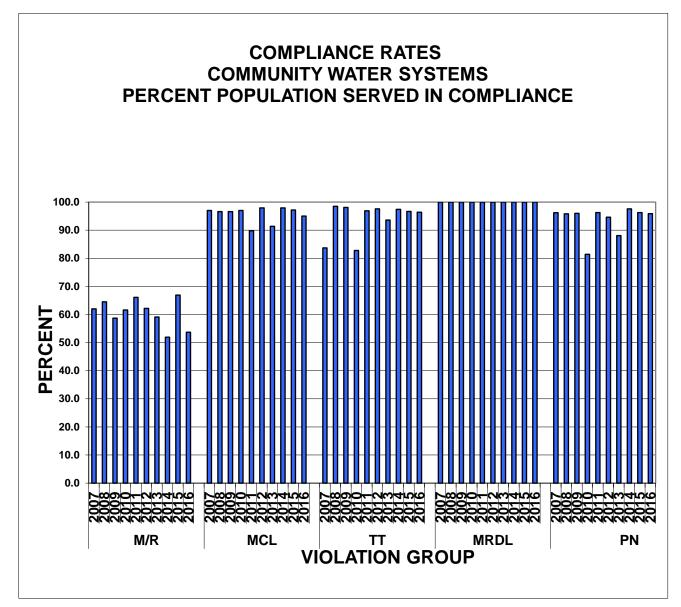


Figure 26. Compliance Trends – Percent of All Public Water Systems in Compliance





In 2016, public water systems continued to meet the challenges from existing regulations, while also complying with newer requirements for the Long Term 2 (LT2) Enhanced Surface Water Treatment Rule, Stage 2 Disinfectants and Disinfection Byproducts Rule (Stage 2 DBPR), the Groundwater Rule (GWR), and the Revised Total Coliform Rule (RTCR).

Water systems continued efforts to assess the potential threats to and protect their infrastructure from acts of terrorism in 2016. DEP implemented several outreach and training events to help water suppliers prevent attacks against their systems. Additionally, DEP maintains a rapid notification system in the event of planned or actual attacks against water systems.

In 2016, DEP staff remained active in numerous areas such as source water protection; training and technical assistance; compliance monitoring; surveillance and outreach. Other efforts, such as Filter Plant Performance Evaluations and the Partnership for Safe Water, were used to optimize the operation of filter plants to

Pennsylvania Public Water System Compliance Report – 2016

consistently and reliably remove disease-causing organisms. DEP continued to build on tools to address water system needs.

As compliance is a long-term effort, DEP staff members continue to work with each and every violator to address violations as they occur. In most instances, these efforts result in a voluntary return to compliance. However, when those efforts fail, progressive levels of compliance and enforcement are used.

DEP will continue to develop programs to assist water suppliers in protecting and managing their sources of supply; building technical, managerial, and financial capability; and training and certifying personnel responsible for the day-to-day operations of their drinking water systems. Congress enacted sweeping amendments to the federal Safe Drinking Water Act that will lend considerable support to DEP's efforts. In addition to establishing a state revolving loan fund for water system improvements, Congress established technical and financial assistance programs to states and suppliers for source water protection, capacity development, and training and outreach activities. These tools will enable DEP to assist Pennsylvania's public water systems in delivering a safe and adequate supply of drinking water to their consumers.

Where To Go For Additional Information

Copies of this report, an Appendix listing the public water systems having MCL, MRDL or treatment technique violations during 2016, and additional information about the Pennsylvania Safe Drinking Water Program are available. Please contact DEP at:

Department of Environmental Protection Bureau of Safe Drinking Water P.O. Box 8467, 10th Floor RCSOB Harrisburg, PA 17105-8467 Phone: 717-772-4018 Web site: <u>http://www.dep.state.pa.us</u> Keyword: drinking water